

# State Report Card 2018 - 2019

For more detailed information, please visit https://msrc.mdek12.org.







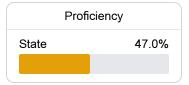
Dr. Lance Evans

# **School Accountability Grade Components**

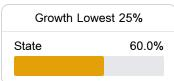
Mississippi's accountability system assigns "A" through "F" letter grades for schools and districts. Grades are based on student achievement, student growth, student participation in testing, and other academic measures.

### Math

Measurements of student performance on the statewide math assessment.

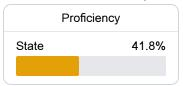


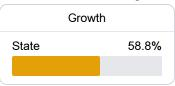


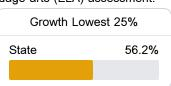


## **English**

Measurements of student performance on the statewide English language arts (ELA) assessment.



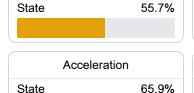




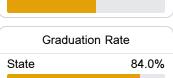
#### Other Measures

Other measurements of student performance that factor into the accountability grade.

State

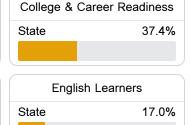


**US History Proficiency** 



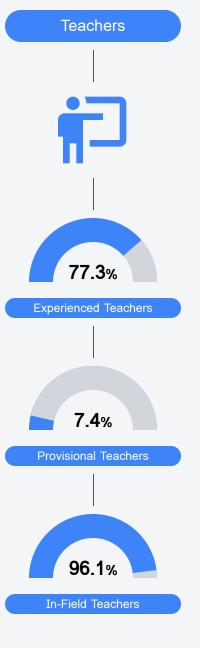
Science Proficiency

56.2%



# Teacher Data

31,480.3






# Mississippi

### **Detailed Assessment and Other Data**

#### Student Performance

The following information shows each level of student performance on statewide assessments.


#### Math



#### English

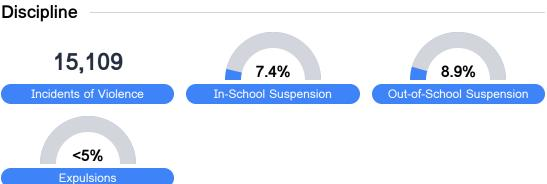
Level 1		Level 2		Level 3		Level 4		Level 5	
State	6.8%	State	19.6%	State	33.5%	State	28.9%	State	11.2%
Minimal		Basic		Passing		Proficient		Advanced	

#### Science



# **Student Assessment Participation**





<sup>\*</sup> Source: 2017-2018 Civil Rights Data Collection

### Other Data



Chronic Absenteeism



\$8,844.02

Per-Pupil Expenditure



Post-Secondary Enrollment



**Advanced Course** Participation

