

School Report Card 2022 - 2023

For more detailed information, please visit https://msrc.mdek12.org.



Fair Elementary School

Louisville Municipal School District



177 N COLUMBUS AVENUE Louisville, MS 39339



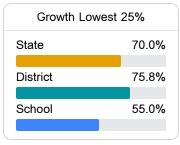
Sarah Webb sarah.webb@louisville.k12.ms.us

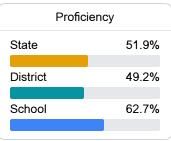
School Accountability Grade Components

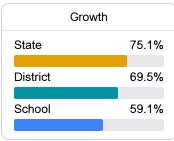
Mississippi's accountability system assigns "A" through "F" letter grades for schools and districts. Grades are based on student achievement, student growth, student participation in testing, and other academic measures.

Math

Measurements of student performance on the statewide math assessment.

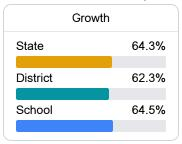


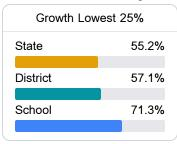


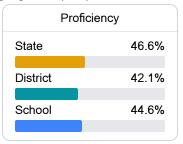


English

Measurements of student performance on the statewide English language arts (ELA) assessment.

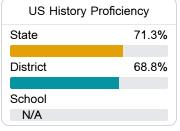


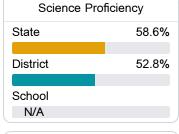


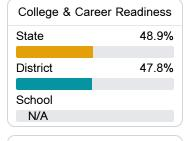


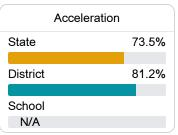
Other Measures

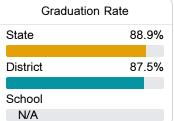
Other measurements of student performance that factor into the accountability grade.

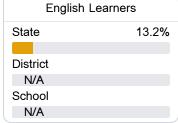






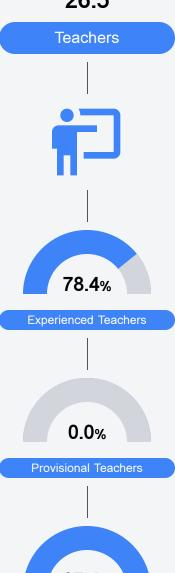


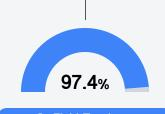




Teacher Data

26.5





In-Field Teachers

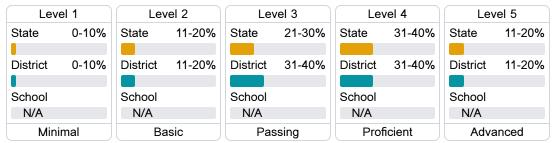
Fair Elementary School

Detailed Assessment and Other Data

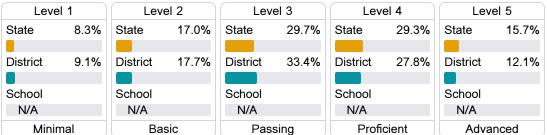
Student Performance

The following information shows each level of student performance on statewide assessments.

Math



English



Science

| Level 1 | | Level 2 | | Level 3 | | Level 4 | | Level 5 | |
|----------|-------|----------|-------|----------|-------|------------|-------|----------|-------|
| State | 11.4% | State | 11.9% | State | 20.8% | State | 33.6% | State | 22.3% |
| District | 12.3% | District | 13.6% | District | 24.8% | District | 35.5% | District | 13.9% |
| | | | | | | | | | |
| School | | School | | School | | School | | School | |
| N/A | | N/A | | N/A | | N/A | | N/A | |
| Minimal | | Basic | | Passing | | Proficient | | Advanced | |

Discipline



Other Data



Chronic Absenteeism



\$11,494.78

Per-Pupil Expenditure