

School Report Card 2023 - 2024

For more detailed information, please visit https://msrc.mdek12.org.





939 Riverside Road Avon, MS 38723



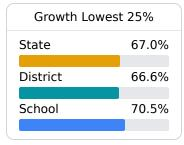
Shawneegua Beal shawneequa.beal@westernline.org

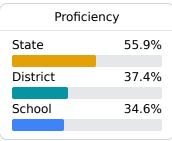
School Accountability Grade Components

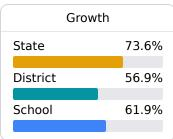
Mississippi's accountability system assigns "A" through "F" letter grades for schools and districts. Grades are based on student achievement, student growth, student participation in testing, and other academic measures.

Math

Measurements of student performance on the statewide math assessment.

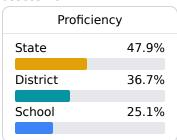


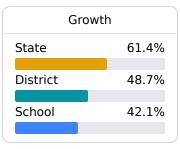




English

Measurements of student performance on the statewide English language arts (ELA) assessment.



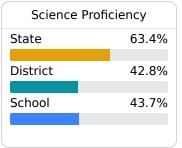


Growth Lowest 25%		
State	50.6%	
District	44.9%	
School	46.2%	

Other Measures

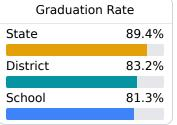
Other measurements of student performance that factor into the accountability grade.

US History Proficiency	
State	71.1%
District	61.8%
School	65.0%



College & Career Readiness	
State	51.9%
District	25.5%
School	27.8%

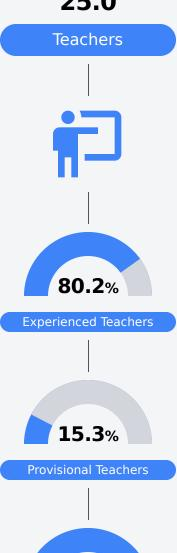
Acceleration	on
State	68.4%
District	66.7%
School	64.1%

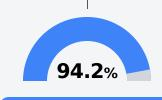


English Learners		
State	10.2%	
District	17.4%	
School		
N/A		

Teacher Data

25.0





In-Field Teachers

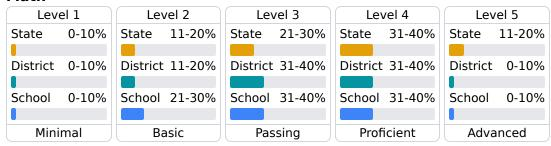
Riverside High School

Detailed Assessment and Other Data

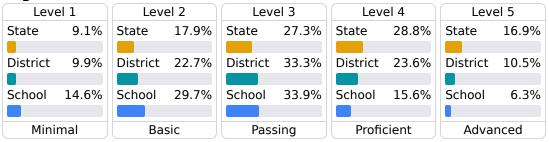
Student Performance

The following information shows each level of student performance on statewide assessments.

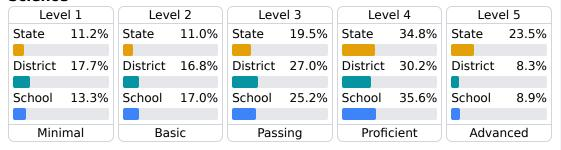
Math



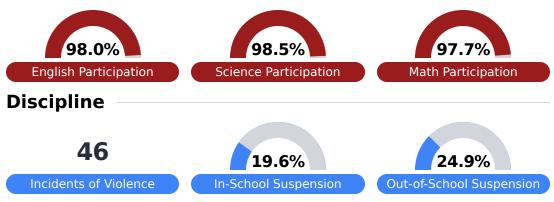
English



Science



Student Assessment Participation



Other Data



39.9 %

Chronic Absenteeism



19.5 %

Post-Secondary Enrollment



40.5%

Advanced Course Participation