

# School Report Card 2023 - 2024

For more detailed information, please visit <a href="https://msrc.mdek12.org">https://msrc.mdek12.org</a>.





1203 S. Raceway Road Greenville, MS 38701



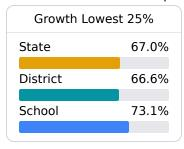
Tannica Ervin tervin@westernline.org

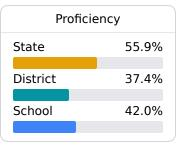
# School Accountability Grade Components

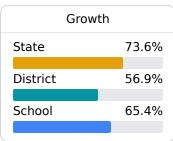
Mississippi's accountability system assigns "A" through "F" letter grades for schools and districts. Grades are based on student achievement, student growth, student participation in testing, and other academic measures.

### Math

Measurements of student performance on the statewide math assessment.

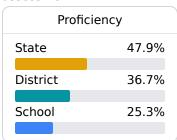


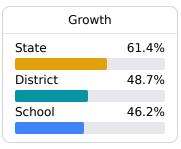




## **English**

Measurements of student performance on the statewide English language arts (ELA) assessment.



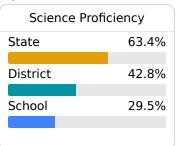


Growth Lo	west 25%
State	50.6%
District	44.9%
School	55.8%

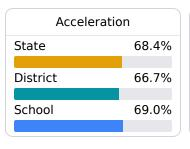
### **Other Measures**

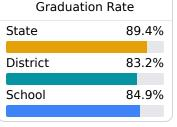
Other measurements of student performance that factor into the accountability grade.

US History Proficiency	
State	71.1%
District	61.8%
School	58.7%



College & Readin	
State	51.9%
District	25.5%
School	23.5%

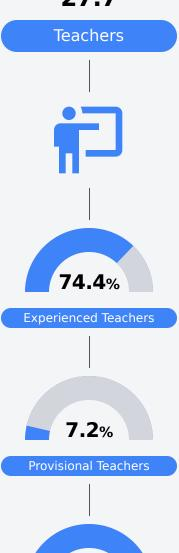




English Le	arners
State	10.2%
District	17.4%
School N/A	

## **Teacher Data**

27.7





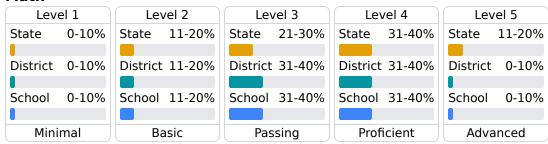
# O'Bannon High School

# **Detailed Assessment and Other Data**

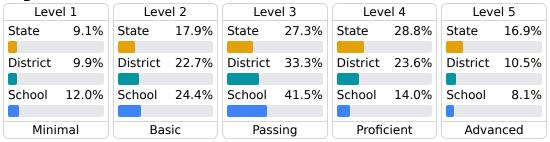
### **Student Performance**

The following information shows each level of student performance on statewide assessments.

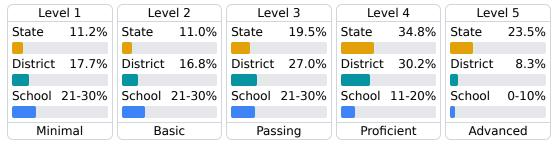
#### Math



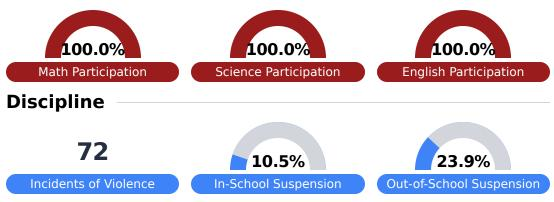
#### **English**



#### Science



# Student Assessment Participation



## **Other Data**



**28.3** %

Chronic Absenteeism



**32.6** %

Post-Secondary Enrollment



58.6%

Advanced Course Participation