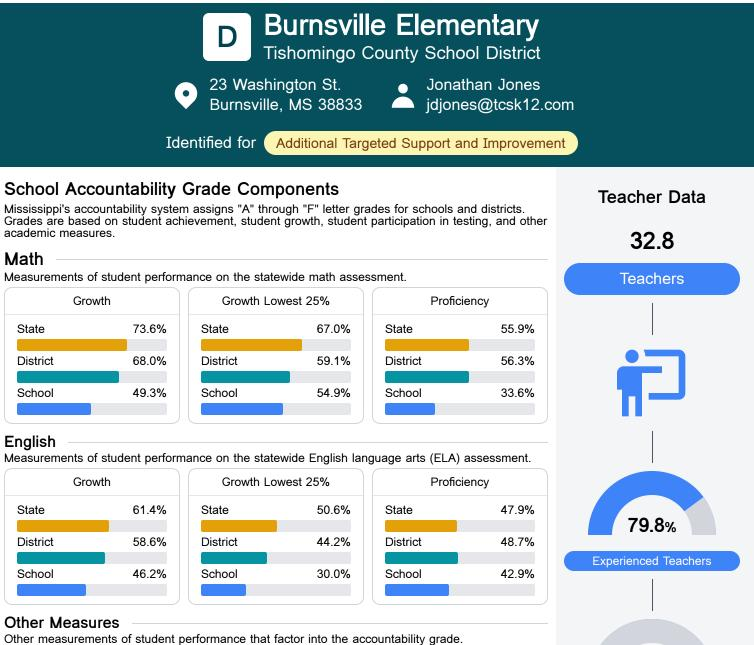
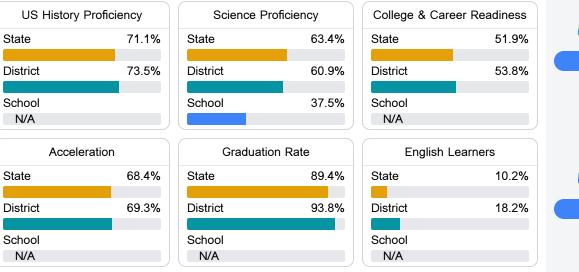


## School Report Card 2023 - 2024

For more detailed information, please visit https://msrc.mdek12.org.



Other measurements of student performance that factor into the accountability grade.





3.1%

**Provisional Teachers** 

97.0%

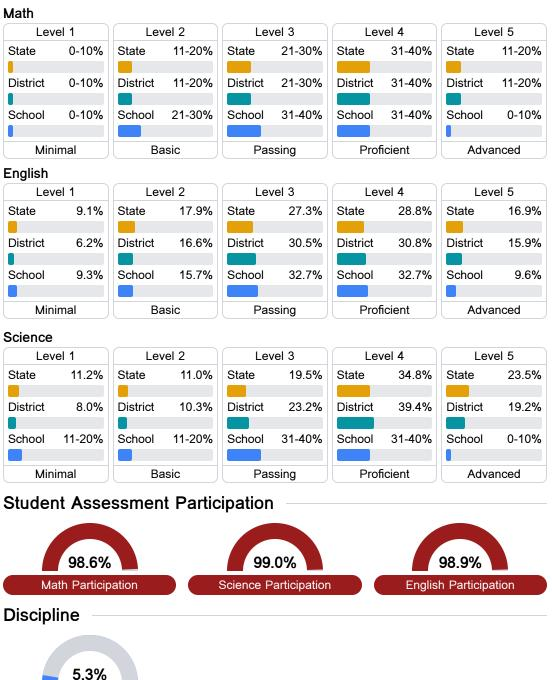
**In-Field Teachers** 

To access user guide and see more detailed information, please visit https://msrc.mdek12.org. Last updated 04/07/2025.

## **Detailed Assessment and Other Data**

## Student Performance

The following information shows each level of student performance on statewide assessments.



## Other Data



Chronic Absenteeism

\$10,233.97 Per-Pupil Expenditure

**Out-of-School Suspension** 

