

## School Report Card 2023 - 2024

For more detailed information, please visit <a href="https://msrc.mdek12.org">https://msrc.mdek12.org</a>.



# Walnut Attendance Center

North Tippah School District



280 Commerce St. Walnut, MS 38683



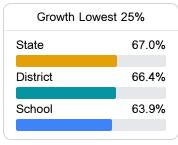
Trey Rolison trey.rolison@ntippah.k12.ms.us

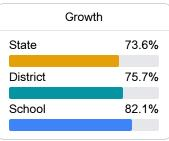
## **School Accountability Grade Components**

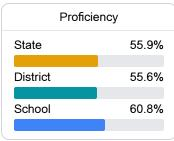
Mississippi's accountability system assigns "A" through "F" letter grades for schools and districts. Grades are based on student achievement, student growth, student participation in testing, and other academic measures.

#### Math

Measurements of student performance on the statewide math assessment.



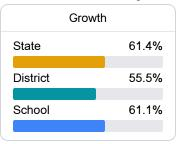




#### **English**

Measurements of student performance on the statewide English language arts (ELA) assessment.

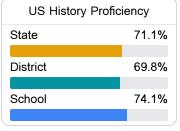
Growth Lowest 25%		
State	50.6%	
District	45.5%	
School	38.0%	

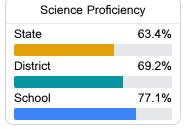


Proficiency		
State	47.9%	
District	43.4%	
School	48.1%	

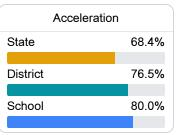
#### Other Measures

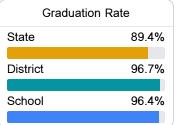
Other measurements of student performance that factor into the accountability grade.

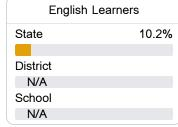




College & Career Readiness		
State	51.9%	
District	43.6%	
School	42.0%	

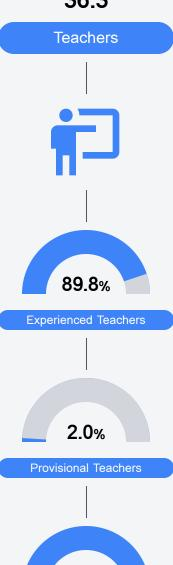






## **Teacher Data**

36.3



100.0%

**In-Field Teachers** 

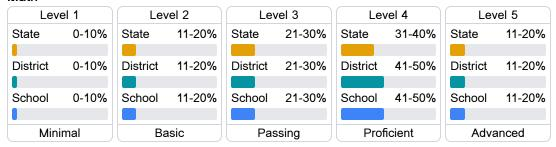


## **Detailed Assessment and Other Data**

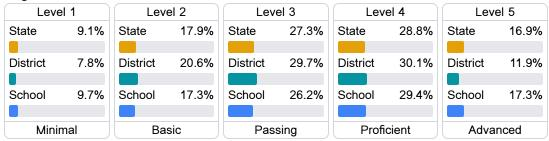
### Student Performance

The following information shows each level of student performance on statewide assessments.

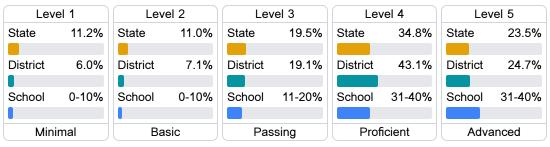
#### Math



#### English



#### Science



### Student Assessment Participation



## Discipline







Chronic Absenteeism



\$10,362.28

Per-Pupil Expenditure



Post-Secondary Enrollment



**Advanced Course** Participation