

# School Report Card 2018 - 2019

For more detailed information, please visit <a href="https://msrc.mdek12.org">https://msrc.mdek12.org</a>.



# Lake Elementary School

Scott County School District



200 School Street Lake, MS 39092



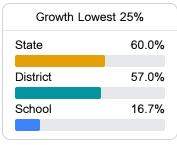
Lisa Seale Iseale@scott.k12.ms.us

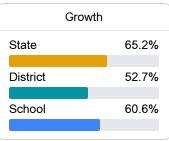
# School Accountability Grade Components

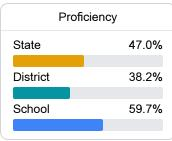
Mississippi's accountability system assigns "A" through "F" letter grades for schools and districts. Grades are based on student achievement, student growth, student participation in testing, and other academic measures.

### Math

Measurements of student performance on the statewide math assessment.

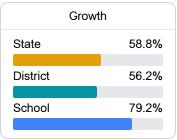


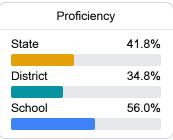




### **English**

Measurements of student performance on the statewide English language arts (ELA) assessment.

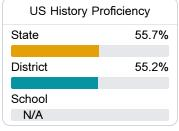


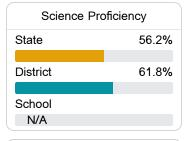


Growth Lowest 25%						
State	56.2%					
District	59.0%					
School	57.8%					

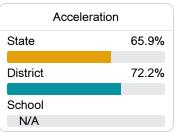
### Other Measures

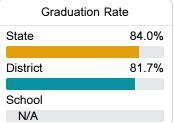
Other measurements of student performance that factor into the accountability grade.

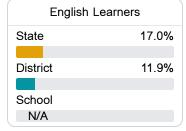




College & Career Readiness						
State	37.4%					
District	27.1%					
School						
N/A						

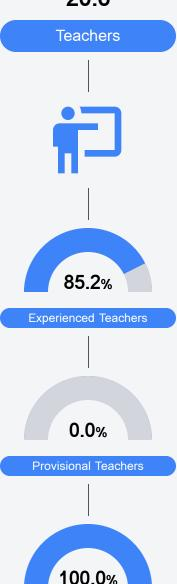






### Teacher Data

20.6



**In-Field Teachers** 



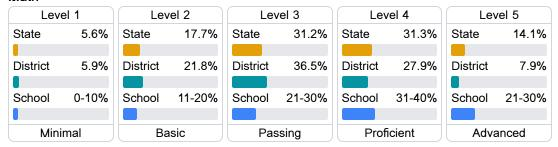
# Lake Elementary School

## **Detailed Assessment and Other Data**

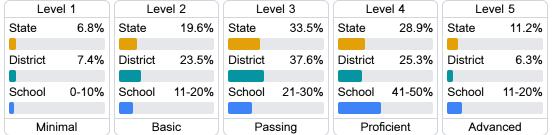
### Student Performance

The following information shows each level of student performance on statewide assessments.

#### Math



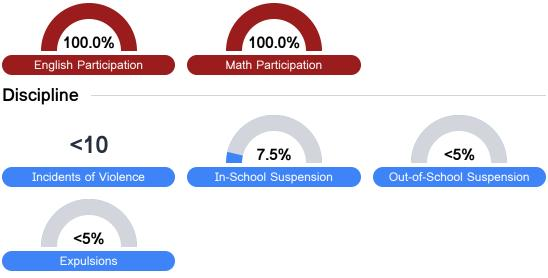
# English



#### Science

Level 1		Level 2		Level 3		Level 4		Level 5		
State	10.3%	State	13.6%	State	23.4%	State	36.0%	State	16.7%	
District	12.3%	District	15.2%	District	30.3%	District	31.9%	District	10.3%	
School		School		School		School		School		
N/A		N/A		N/A		N/A		N/A		
Minimal		Ва	Basic		Passing		Proficient		Advanced	

# **Student Assessment Participation**



<sup>\*</sup> Source: 2017-2018 Civil Rights Data Collection



Per-Pupil Expenditure

