

School Report Card 2018 - 2019

For more detailed information, please visit https://msrc.mdek12.org.



Morton Elementary School Scott County School District



265 E SECOND AVENUE Morton, MS 39117



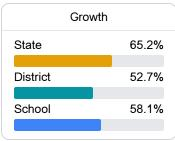
Natalie Randall & Marylynn Crotwell nrandall@scott.k12.ms.us, mcrotwell@scott.k12.ms.us

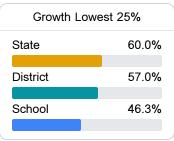
School Accountability Grade Components

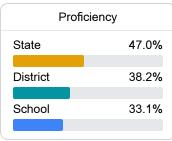
Mississippi's accountability system assigns "A" through "F" letter grades for schools and districts. Grades are based on student achievement, student growth, student participation in testing, and other academic measures.

Math

Measurements of student performance on the statewide math assessment.

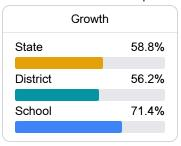


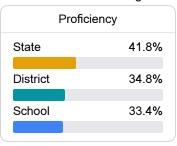


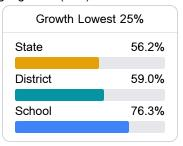


English

Measurements of student performance on the statewide English language arts (ELA) assessment.

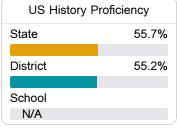


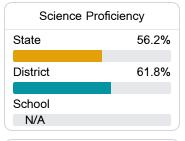




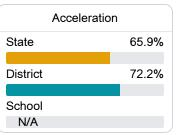
Other Measures

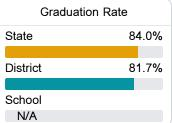
Other measurements of student performance that factor into the accountability grade.

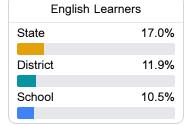




College & Career Readiness							
State	37.4%						
District	27.1%						
School N/A							

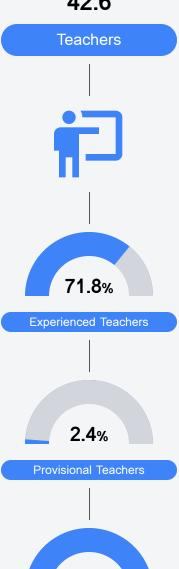






Teacher Data

42.6



100.0%

In-Field Teachers

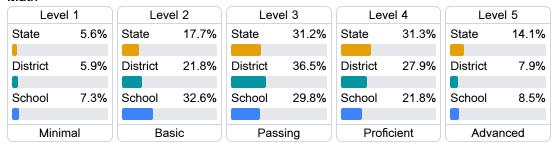


Detailed Assessment and Other Data

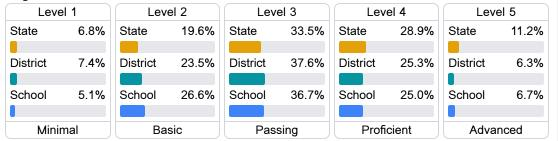
Student Performance

The following information shows each level of student performance on statewide assessments.

Math



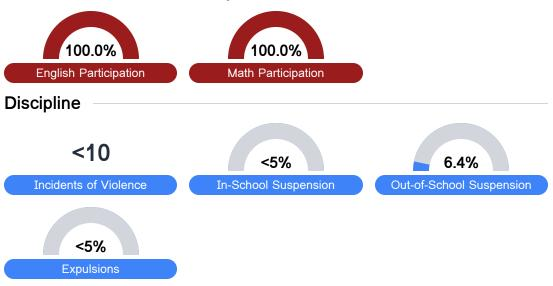
English



Science

Level 1		Level 2		Level 3		Level 4		Level 5	
State	10.3%	State	13.6%	State	23.4%	State	36.0%	State	16.7%
District	12.3%	District	15.2%	District	30.3%	District	31.9%	District	10.3%
School		School		School		School		School	
N/A		N/A		N/A		N/A		N/A	
Minimal		Basic		Passing		Proficient		Advanced	

Student Assessment Participation



^{*} Source: 2017-2018 Civil Rights Data Collection

Other Data 12.0 % Chronic Absenteeism \$7,037.75

Per-Pupil Expenditure