

School Report Card 2018 - 2019

For more detailed information, please visit https://msrc.mdek12.org.





232 Highway 469 North Florence, MS 39073



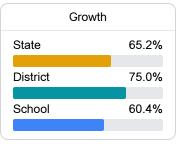
Keith Reed keith.reed@rcsd.ms

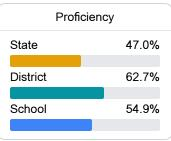
School Accountability Grade Components

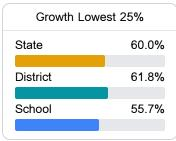
Mississippi's accountability system assigns "A" through "F" letter grades for schools and districts. Grades are based on student achievement, student growth, student participation in testing, and other academic measures.

Math

Measurements of student performance on the statewide math assessment.

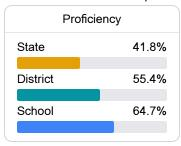


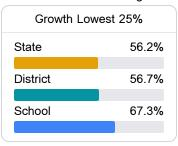


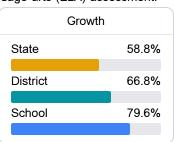


English

Measurements of student performance on the statewide English language arts (ELA) assessment.



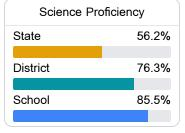




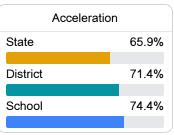
Other Measures

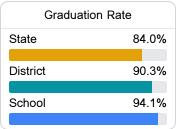
Other measurements of student performance that factor into the accountability grade.

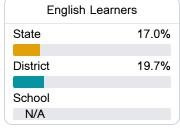
US History Proficiency					
State	55.7%				
District	72.3%				
School	61.4%				



College & Career Readiness						
State	37.4%					
District	52.8%					
School	45.7%					

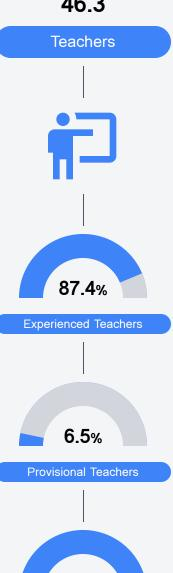


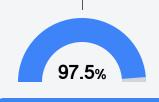




Teacher Data

46.3





In-Field Teachers

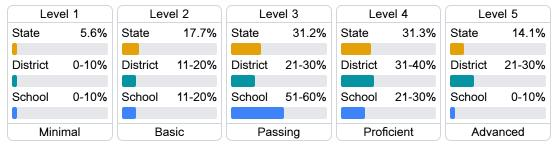
Florence High School

Detailed Assessment and Other Data

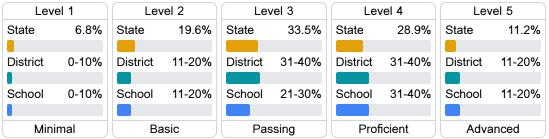
Student Performance

The following information shows each level of student performance on statewide assessments.

Math



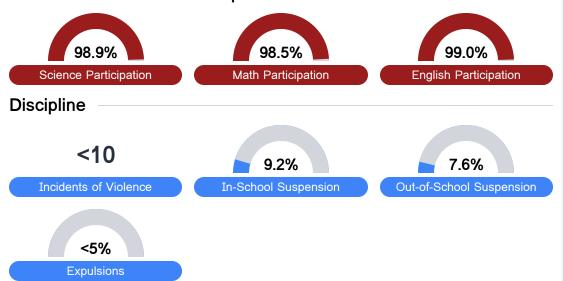
English



Science

Level 1		Level 2		Level 3		Level 4		Level 5	
State	10.3%	State	13.6%	State	23.4%	State	36.0%	State	16.7%
District	0-10%	District	0-10%	District	11-20%	District	41-50%	District	21-30%
School	0-10%	School	0-10%	School	0-10%	School	51-60%	School	21-30%
Minimal Basic		Passing		Proficient		Advanced			

Student Assessment Participation



^{*} Source: 2017-2018 Civil Rights Data Collection

Other Data



Chronic Absenteeism



\$9,489.74

Per-Pupil Expenditure



69.3 %

Post-Secondary Enrollment



48.0%

Advanced Course Participation

