


B Pontotoc High School Pontotoc City School District

 123 North Main Street
Pontotoc, MS 38863

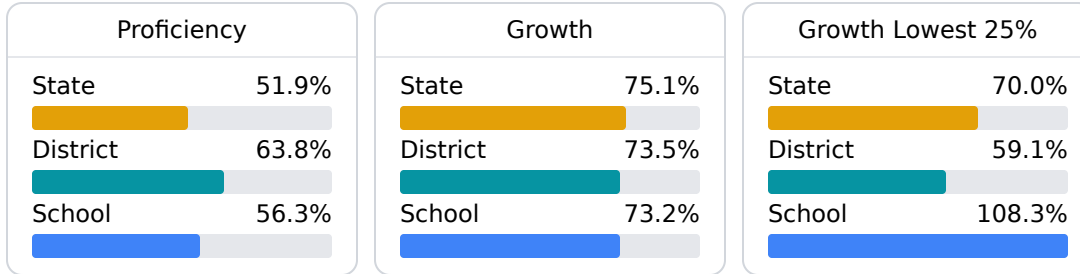
 Dustin Payne
dpayne@pontotoc.k12.ms.us

School Accountability Grade Components

Mississippi's accountability system assigns "A" through "F" letter grades for schools and districts. Grades are based on student achievement, student growth, student participation in testing, and other academic measures.

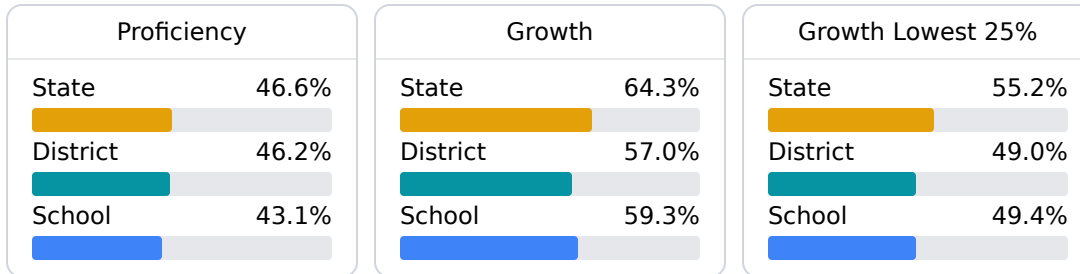
Math

Measurements of student performance on the statewide math assessment.



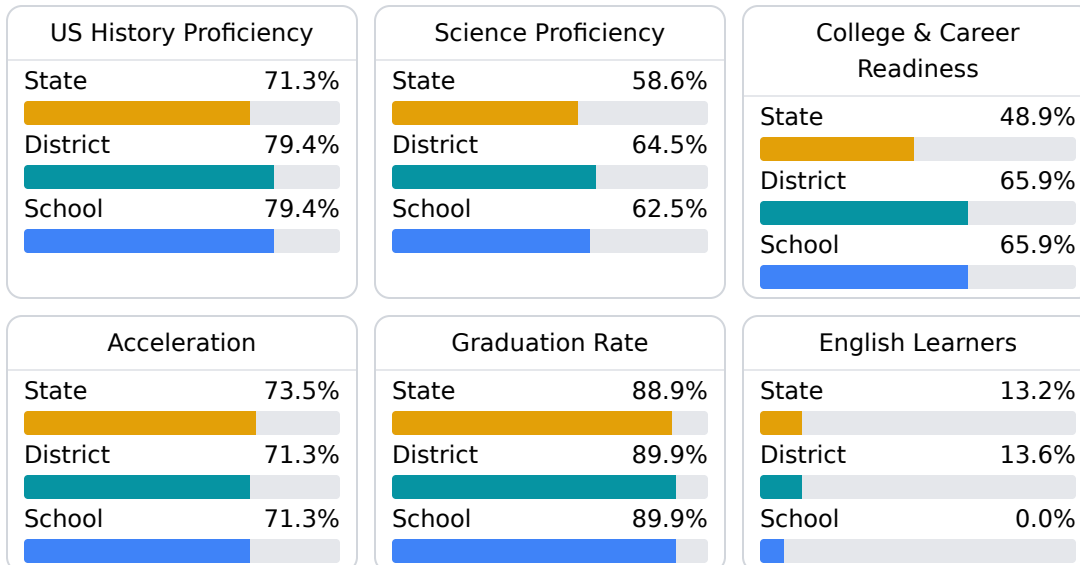
English

Measurements of student performance on the statewide English language arts (ELA) assessment.



Other Measures

Other measurements of student performance that factor into the accountability grade.



Teacher Data

47.5

Teachers



79.4%

Experienced Teachers

4.0%

Provisional Teachers

97.5%

In-Field Teachers

Detailed Assessment and Other Data

Student Performance

The following information shows each level of student performance on statewide assessments.

Math

Level 1	Level 2	Level 3	Level 4	Level 5
State 0-10%	State 11-20%	State 21-30%	State 31-40%	State 11-20%
District 0-10%	District 0-10%	District 21-30%	District 31-40%	District 21-30%
School 0-10%	School 0-10%	School 31-40%	School 51-60%	School 0-10%
Minimal	Basic	Passing	Proficient	Advanced

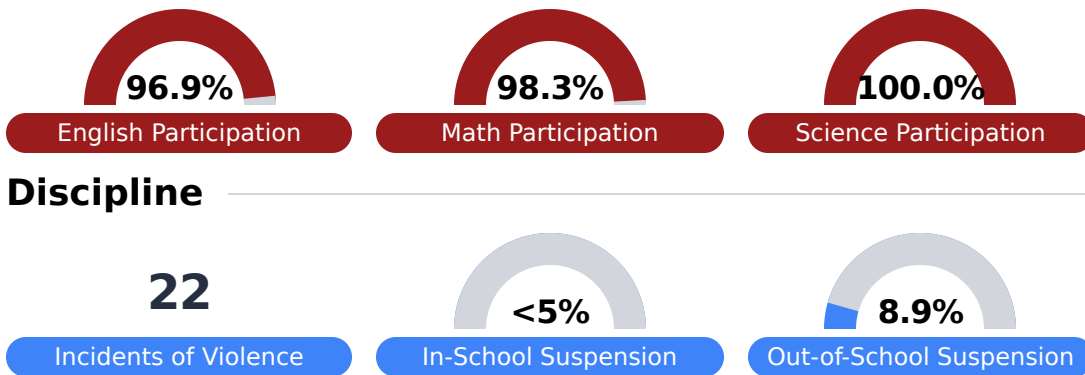
English

Level 1	Level 2	Level 3	Level 4	Level 5
State 8.3%	State 17.0%	State 29.7%	State 29.3%	State 15.7%
District 5.2%	District 15.4%	District 34.6%	District 31.2%	District 13.6%
School 8.0%	School 21.8%	School 29.8%	School 25.0%	School 15.4%
Minimal	Basic	Passing	Proficient	Advanced

Science

Level 1	Level 2	Level 3	Level 4	Level 5
State 11.4%	State 11.9%	State 20.8%	State 33.6%	State 22.3%
District 9.7%	District 8.4%	District 21.0%	District 37.5%	District 23.4%
School 14.7%	School 11.9%	School 17.4%	School 38.5%	School 17.4%
Minimal	Basic	Passing	Proficient	Advanced

Student Assessment Participation



Discipline

Other Data

