

School Report Card 2022 - 2023

For more detailed information, please visit https://msrc.mdek12.org.



South Perry Elementary School

Perry County School District



1300 Beaumont Beaumont, MS 39423



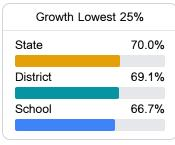
Marissa Lee mlee@pcsdms.us

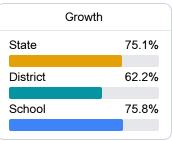
School Accountability Grade Components

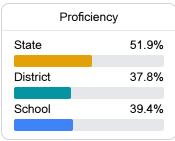
Mississippi's accountability system assigns "A" through "F" letter grades for schools and districts. Grades are based on student achievement, student growth, student participation in testing, and other academic measures.

Math

Measurements of student performance on the statewide math assessment.

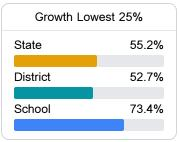


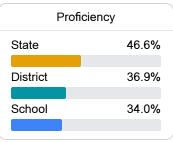


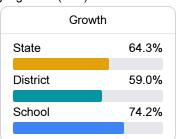


English

Measurements of student performance on the statewide English language arts (ELA) assessment.

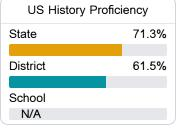


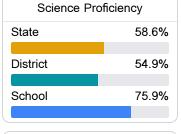


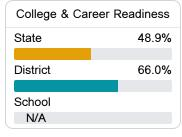


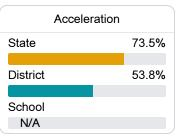
Other Measures

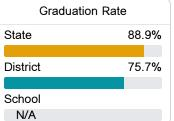
Other measurements of student performance that factor into the accountability grade.

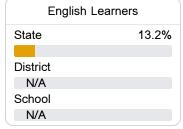






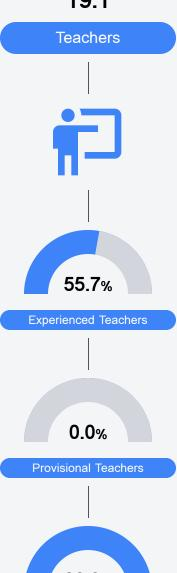


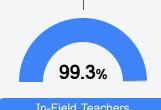




Teacher Data

19.1





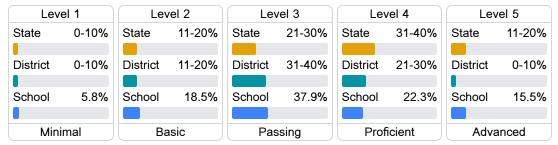
In-Field Teachers

Detailed Assessment and Other Data

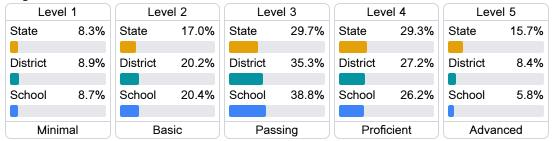
Student Performance

The following information shows each level of student performance on statewide assessments.

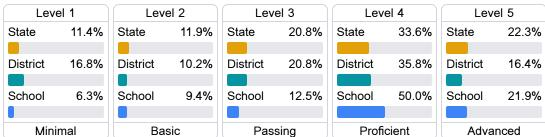
Math



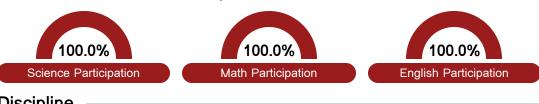
English



Science



Student Assessment Participation



Discipline







Chronic Absenteeism



\$13,744.91

Per-Pupil Expenditure