

School Report Card 2023 - 2024

For more detailed information, please visit https://msrc.mdek12.org.



Neshoba Central Elementary School

Neshoba County School District



1002 ST FRANCIS DRIVE Philadelphia, MS 39350



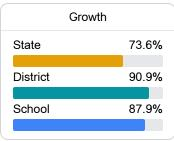
Tiffany Plott tplott@neshobacentral.com

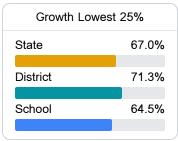
School Accountability Grade Components

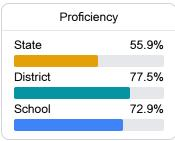
Mississippi's accountability system assigns "A" through "F" letter grades for schools and districts. Grades are based on student achievement, student growth, student participation in testing, and other academic measures.

Math

Measurements of student performance on the statewide math assessment.

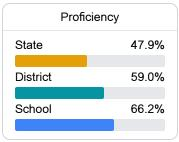


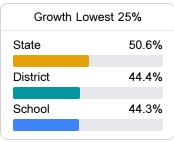


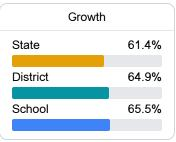


English

Measurements of student performance on the statewide English language arts (ELA) assessment.

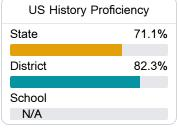


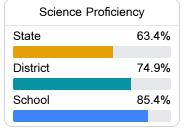


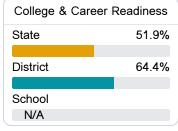


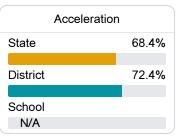
Other Measures

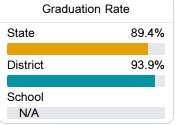
Other measurements of student performance that factor into the accountability grade.

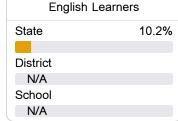






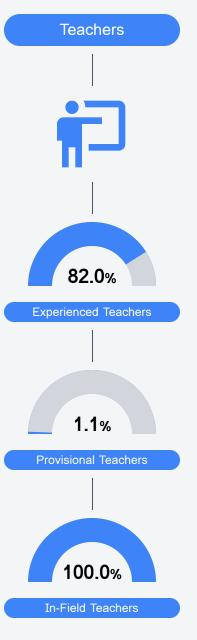






Teacher Data

88.4



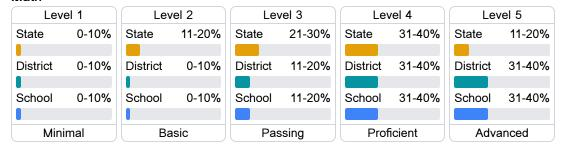


Detailed Assessment and Other Data

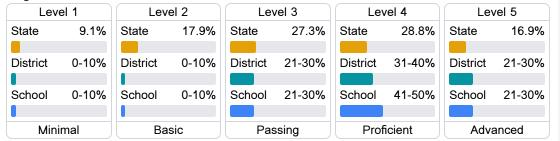
Student Performance

The following information shows each level of student performance on statewide assessments.

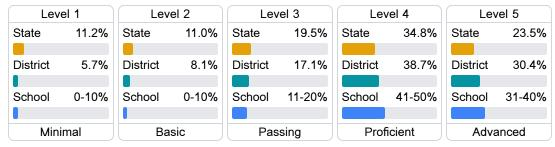
Math



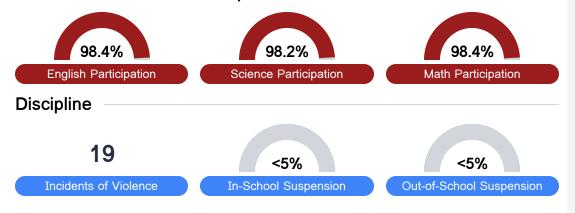
English



Science



Student Assessment Participation



Other Data



Chronic Absenteeism



\$9,175.23

Per-Pupil Expenditure

