

School Report Card 2023 - 2024

For more detailed information, please visit https://msrc.mdek12.org.



Canton Public 9th Grade School

Canton Public School District



634 Finney Road Canton, MS 39046



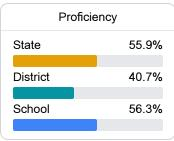
Kari Johnson Walton karijohnson@cantonschools.net

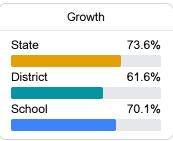
School Accountability Grade Components

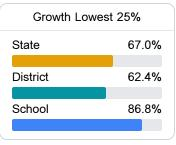
Mississippi's accountability system assigns "A" through "F" letter grades for schools and districts. Grades are based on student achievement, student growth, student participation in testing, and other academic measures.

Math

Measurements of student performance on the statewide math assessment.

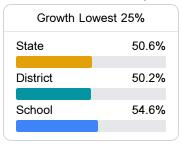


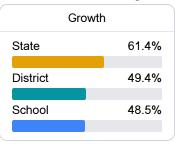




English

Measurements of student performance on the statewide English language arts (ELA) assessment.

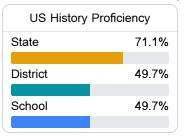


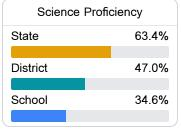


<u> </u>	`	<u>, </u>
	Profi	ciency
State		47.9%
District		32.6%
School		21.0%

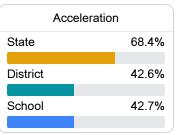
Other Measures

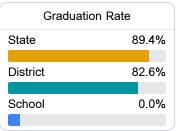
Other measurements of student performance that factor into the accountability grade.

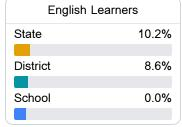




College & Career Readiness						
State	51.9%					
District	23.7%					
School	23.7%					

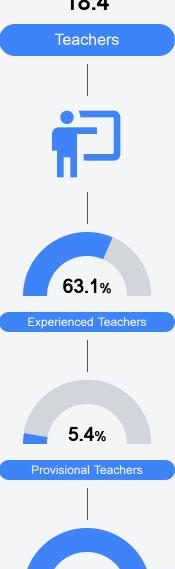


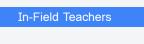




Teacher Data

18.4





100.0%




Detailed Assessment and Other Data

Student Performance

The following information shows each level of student performance on statewide assessments.

Math



English

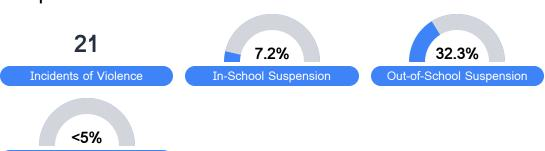
Level 1		Lev	el 2	Level 3		Level 4		Level 5	
State	9.1%	State	17.9%	State	27.3%	State	28.8%	State	16.9%
District	15.6%	District	24.0%	District	30.4%	District	23.8%	District	6.1%
School		School		School		School		School	
N/A		N/A		N/A		N/A		N/A	
Minimal Basic		Passing		Proficient		Advanced			

Science

Level 1		Level 2		Level 3		Level 4		Level 5	
State	11.2%	State	11.0%	State	19.5%	State	34.8%	State	23.5%
District	14.8%	District	15.1%	District	23.9%	District	34.3%	District	11.9%
School		School		School		School		School	
N/A		N/A		N/A		N/A		N/A	
Minimal Basic		Passing		Proficient		Advanced			

Discipline

Expulsions



Other Data



Chronic Absenteeism



\$10,652.64

Per-Pupil Expenditure



<5%

Advanced Course Participation