

School Report Card 2023 - 2024

For more detailed information, please visit https://msrc.mdek12.org.



Lawndale Elementary School

Tupelo Public School District



1563 Mitchell Road Tupelo, MS 38801



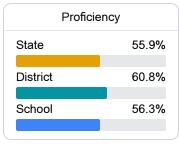
Talina M Knight tmknight@tupeloschools.com

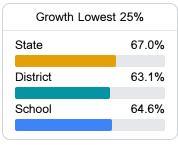
School Accountability Grade Components

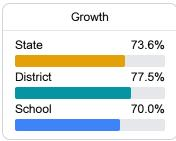
Mississippi's accountability system assigns "A" through "F" letter grades for schools and districts. Grades are based on student achievement, student growth, student participation in testing, and other academic measures.

Math

Measurements of student performance on the statewide math assessment.

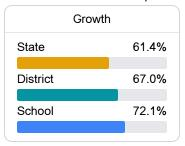


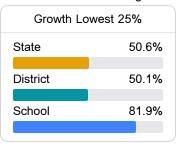




English

Measurements of student performance on the statewide English language arts (ELA) assessment.

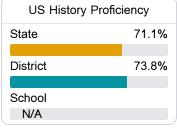


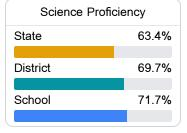


Proficiency		
State	47.9%	
District	53.1%	
School	50.8%	

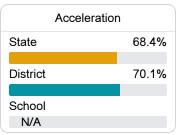
Other Measures

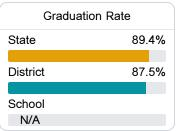
Other measurements of student performance that factor into the accountability grade.





College & Career Readiness		
State	51.9%	
District	56.8%	
School N/A		

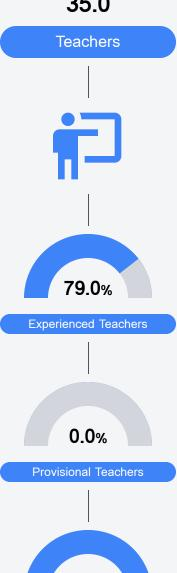


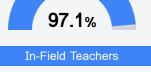


English Learners		
State	10.2%	
District	12.5%	
School	21.2%	

Teacher Data

35.0





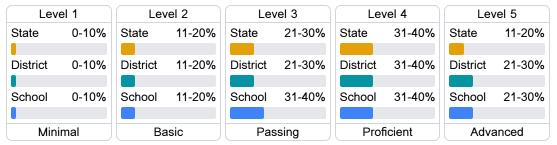
Lawndale Elementary School

Detailed Assessment and Other Data

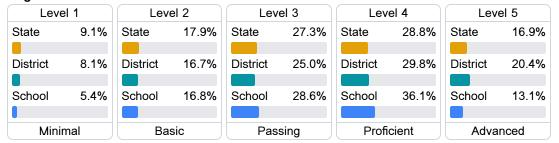
Student Performance

The following information shows each level of student performance on statewide assessments.

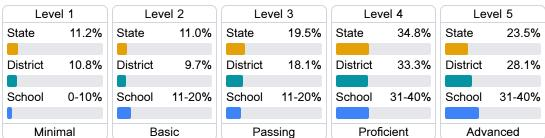
Math



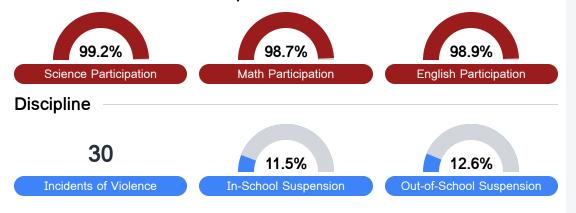
English



Science



Student Assessment Participation





Per-Pupil Expenditure

