

School Report Card 2018 - 2019

For more detailed information, please visit https://msrc.mdek12.org.



Early Childhood Education Center Tupelo Public School District



1402 N Green Street Tupelo, MS 38804



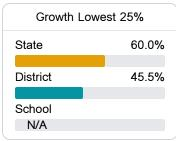
Katherine C Coon kccoon@tupeloschools.com

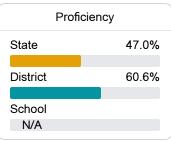
School Accountability Grade Components

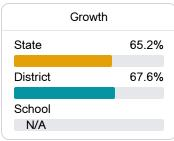
Mississippi's accountability system assigns "A" through "F" letter grades for schools and districts. Grades are based on student achievement, student growth, student participation in testing, and other academic measures.

Math

Measurements of student performance on the statewide math assessment.

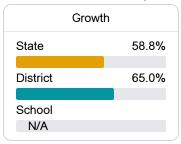


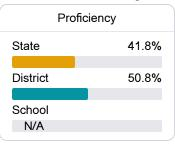


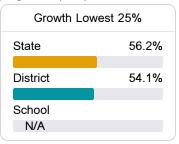


English

Measurements of student performance on the statewide English language arts (ELA) assessment.

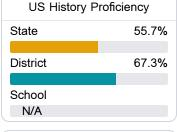


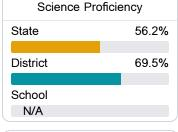


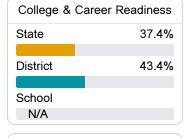


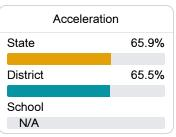
Other Measures

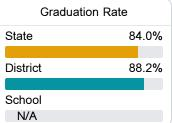
Other measurements of student performance that factor into the accountability grade.

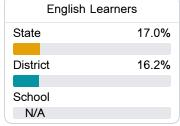






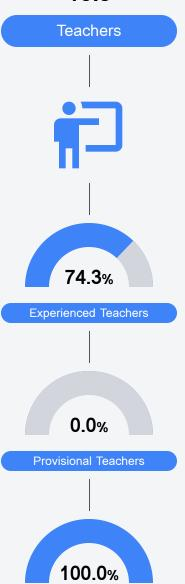






Teacher Data

19.5



In-Field Teachers




Detailed Assessment and Other Data

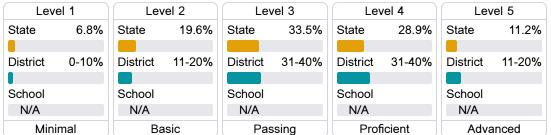
Student Performance

The following information shows each level of student performance on statewide assessments.

Math



English




Science

| Level 1 | | Level 2 | | Level 3 | | Level 4 | | Level 5 | |
|----------|-------|----------|-------|----------|-------|------------|-------|----------|-------|
| State | 10.3% | State | 13.6% | State | 23.4% | State | 36.0% | State | 16.7% |
| District | 6.9% | District | 10.2% | District | 18.5% | District | 37.4% | District | 27.0% |
| School | | School | | School | | School | | School | |
| N/A | | N/A | | N/A | | N/A | | N/A | |
| Minimal | | Basic | | Passing | | Proficient | | Advanced | |

Discipline



^{*} Source: 2017-2018 Civil Rights Data Collection



Per-Pupil Expenditure

