

School Report Card 2022 - 2023

For more detailed information, please visit https://msrc.mdek12.org.



4386 Hwy 6 North Nettleton, MS 38858

Dawn Hairald

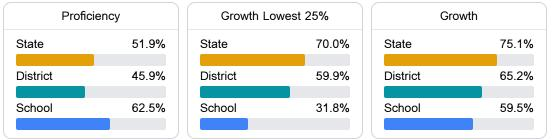
dhairald@nettleton.k12.ms.us

School Accountability Grade Components

Mississippi's accountability system assigns "A" through "F" letter grades for schools and districts. Grades are based on student achievement, student growth, student participation in testing, and other academic measures.

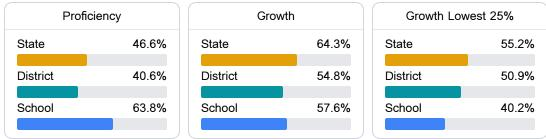
Math

Measurements of student performance on the statewide math assessment.



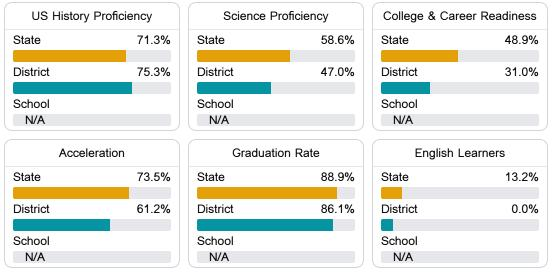
English

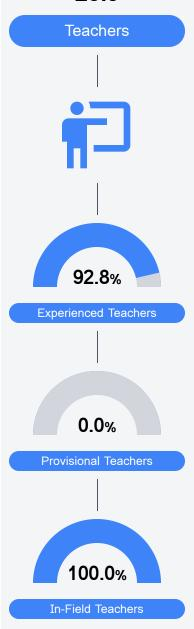
Measurements of student performance on the statewide English language arts (ELA) assessment.



Other Measures

Other measurements of student performance that factor into the accountability grade.





Teacher Data

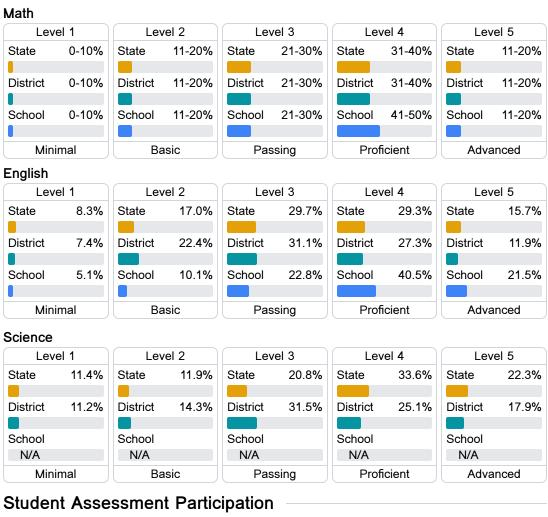
23.9



Detailed Assessment and Other Data

Student Performance

The following information shows each level of student performance on statewide assessments.



18.4 %

Other Data

Chronic Absenteeism

\$10,935.69 Per-Pupil Expenditure

