

School Report Card 2017 - 2018

For more detailed information, please visit https://msrc.mdek12.org.



Northeast Lauderdale Middle School

Lauderdale County School District



7763 Highway 39 North Meridian, MS 39305



Shacora Moore smoore@lauderdale.k12.ms.us

Identified for

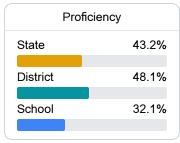
Additional Targeted Support and Improvement

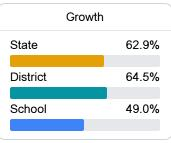
School Accountability Grade Components

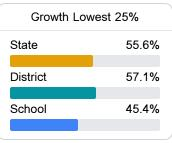
Mississippi's accountability system assigns "A" through "F" letter grades for schools and districts. Grades are based on student achievement, student growth, student participation in testing, and other academic measures.

Math

Measurements of student performance on the statewide math assessment.

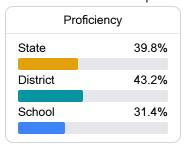


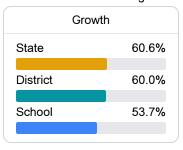


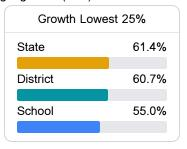


English

Measurements of student performance on the statewide English language arts (ELA) assessment.

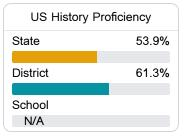


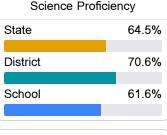




Other Measures

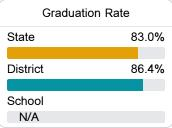
Other measurements of student performance that factor into the accountability grade.

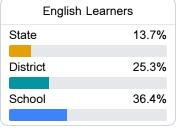




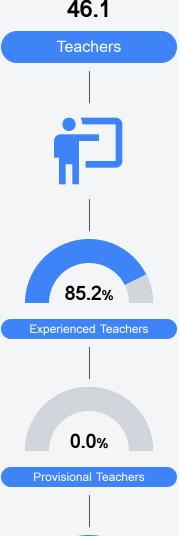
College & Career Readiness		
State	38.1%	
	4= 00/	
District	47.9%	
School		
N/A		

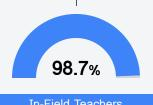
	Accelera	tion
	Accelera	ition
State		58.2%
District		47.8%
School		
N/A		





Teacher Data





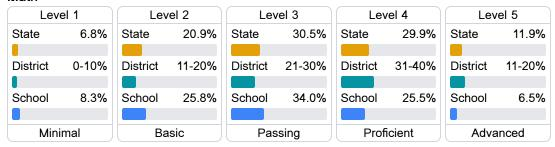
In-Field Teachers

Detailed Assessment and Other Data

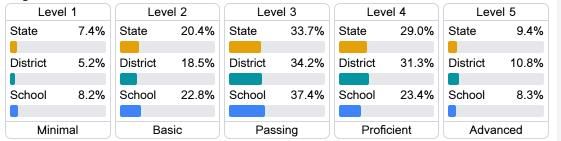
Student Performance

The following information shows each level of student performance on statewide assessments.

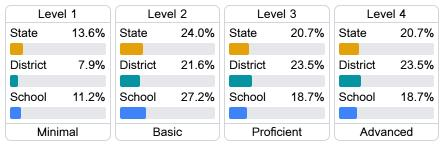
Math



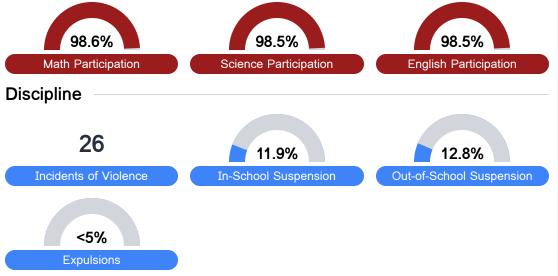
English



Science



Student Assessment Participation



^{*} Source: 2017-2018 Civil Rights Data Collection



Per-Pupil Expenditure

