

School Report Card 2017 - 2018

For more detailed information, please visit https://msrc.mdek12.org.



Northeast Lauderdale High School

Lauderdale County School District



702 Briarwood Road Meridian, MS 39305



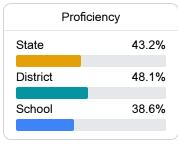
Joshua Herrington ifherrington@lauderdale.k12.ms.us

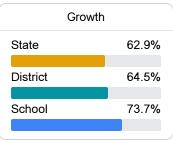
School Accountability Grade Components

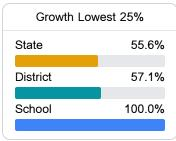
Mississippi's accountability system assigns "A" through "F" letter grades for schools and districts. Grades are based on student achievement, student growth, student participation in testing, and other academic measures.

Math

Measurements of student performance on the statewide math assessment.

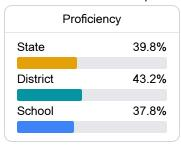


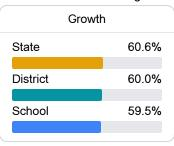


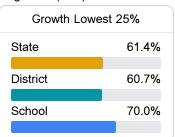


English

Measurements of student performance on the statewide English language arts (ELA) assessment.



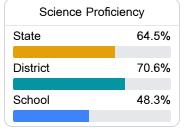




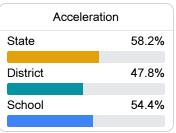
Other Measures

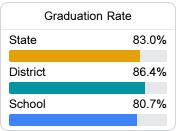
Other measurements of student performance that factor into the accountability grade.

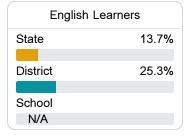
US History Proficiency						
State	53.9%					
District	61.3%					
School	54.4%					



College & Career Readiness							
State	38.1%						
District	47.9%						
School	45.5%						

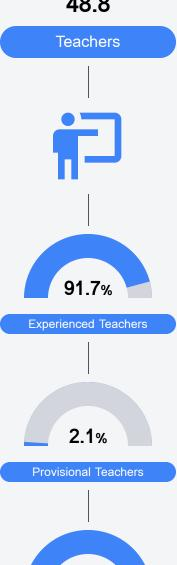






Teacher Data

48.8



93.2%

In-Field Teachers

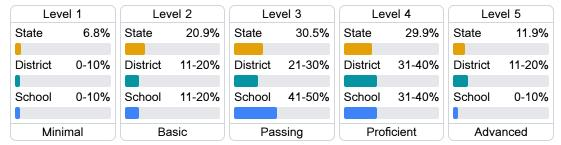


Detailed Assessment and Other Data

Student Performance

The following information shows each level of student performance on statewide assessments.

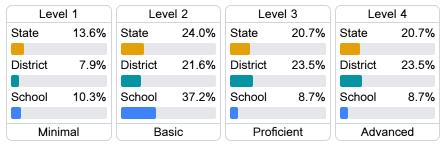
Math



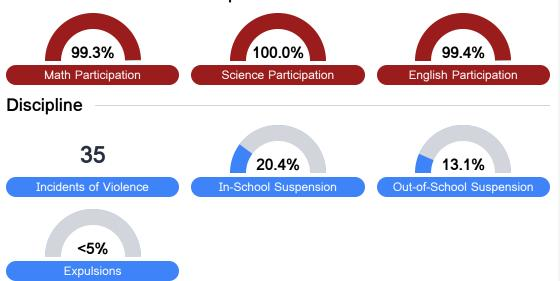
English

Level 1		Level 2		Level 3		Level 4		Level 5	
State	7.4%	State	20.4%	State	33.7%	State	29.0%	State	9.4%
District	5.2%	District	18.5%	District	34.2%	District	31.3%	District	10.8%
School	0-10%	School	31-40%	School	21-30%	School	21-30%	School	0-10%
Minimal		Basic		Passing		Proficient		Advanced	

Science



Student Assessment Participation



^{*} Source: 2017-2018 Civil Rights Data Collection

Other Data 21.7 % Chronic Absenteeism \$9,549.18 Per-Pupil Expenditure



Post-Secondary Enrollment



46.8%

Advanced Course Participation

