



Della Davidson Elementary

Oxford School District



209 Commonwealth Blvd.
Oxford, MS 38655



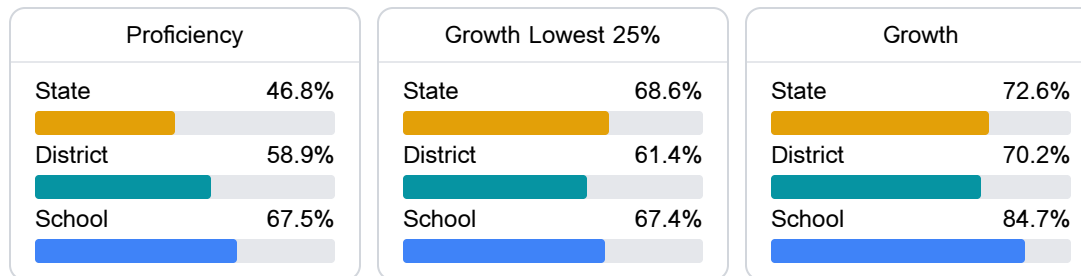
Patches Calhoun
pcalhoun@oxfordsd.org

School Accountability Grade Components

Mississippi's accountability system assigns "A" through "F" letter grades for schools and districts. Grades are based on student achievement, student growth, student participation in testing, and other academic measures. COVID - 19 pandemic disruptions continue to be reflected in 2021 - 2022 accountability data, particularly growth data.

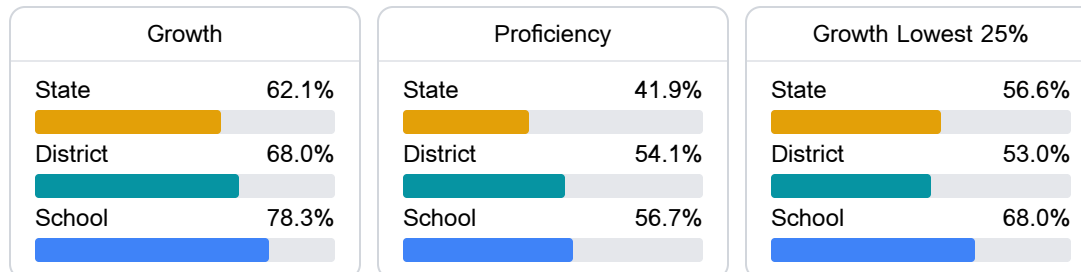
Math

Measurements of student performance on the statewide math assessment.



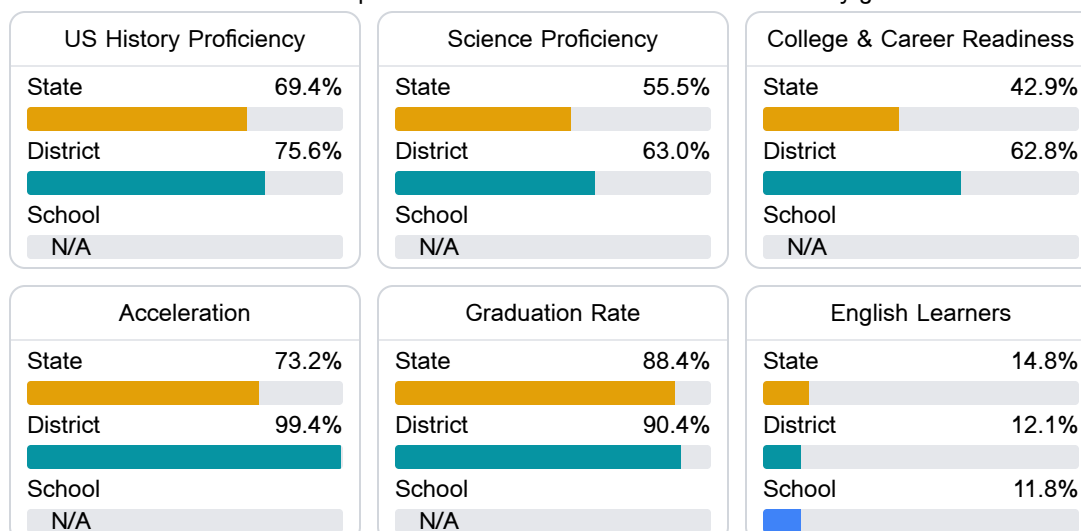
English

Measurements of student performance on the statewide English language arts (ELA) assessment.



Other Measures

Other measurements of student performance that factor into the accountability grade.



Teacher Data

45.4

Teachers



82.4%

Experienced Teachers

1.1%

Provisional Teachers

97.8%
















In-Field Teachers

Detailed Assessment and Other Data
















Student Performance

The following information shows each level of student performance on statewide assessments.
















Math

Level 1		Level 2		Level 3		Level 4		Level 5	
State	7.0%	State	19.3%	State	27.3%	State	31.5%	State	15.0%
									
District	0-10%	District	11-20%	District	21-30%	District	31-40%	District	21-30%
									
School	5.1%	School	11.4%	School	17.6%	School	29.5%	School	36.4%
									
Minimal		Basic		Passing		Proficient		Advanced	

English

Level 1		Level 2		Level 3		Level 4		Level 5	
State	8.6%	State	18.9%	State	31.3%	State	29.1%	State	12.1%
									
District	6.1%	District	14.0%	District	27.4%	District	33.3%	District	19.3%
									
School	5.5%	School	13.8%	School	25.6%	School	36.3%	School	18.9%
									
Minimal		Basic		Passing		Proficient		Advanced	

Science

Level 1		Level 2		Level 3		Level 4		Level 5	
State	11.0%	State	12.4%	State	22.5%	State	34.7%	State	19.4%
									
District	8.4%	District	10.9%	District	19.4%	District	36.8%	District	24.5%
									
School	N/A	School	N/A	School	N/A	School	N/A	School	N/A
									
Minimal		Basic		Passing		Proficient		Advanced	

Student Assessment Participation



Discipline



Other Data



18.8 %

Chronic Absenteeism



\$9,635.77

Per-Pupil Expenditure



<5%

Advanced Course Participation