

School Report Card 2020 - 2021

For more detailed information, please visit https://msrc.mdek12.org.



West Jones High School

Jones County School District



254 Springhill Road Laurel, MS 39443



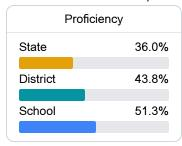
Cooper Pope cdpope@jonesk12.org

School Accountability Grade Components

Mississippi's accountability system assigns "A" through "F" letter grades for schools and districts. Grades are based on student achievement, student growth, student participation in testing, and other academic measures. COVID - 19 pandemic disruptions continue to be reflected in 2021 - 2022 accountability data, particularly growth data.

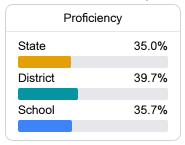
Math

Measurements of student performance on the statewide math assessment.



English

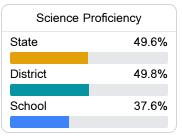
Measurements of student performance on the statewide English language arts (ELA) assessment.

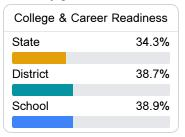


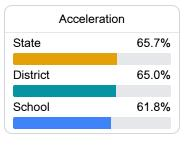
Other Measures

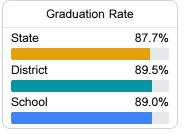
Other measurements of student performance that factor into the accountability grade.

47.8%
45.9%
39.8%



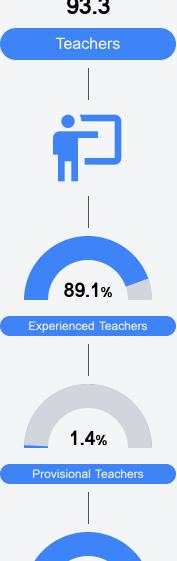






Teacher Data

93.3



99.3%

In-Field Teachers

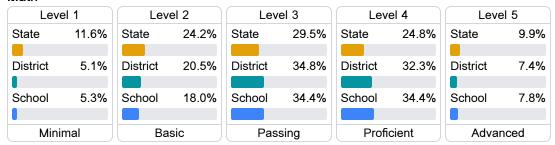


Detailed Assessment and Other Data

Student Performance

The following information shows each level of student performance on statewide assessments.

Math



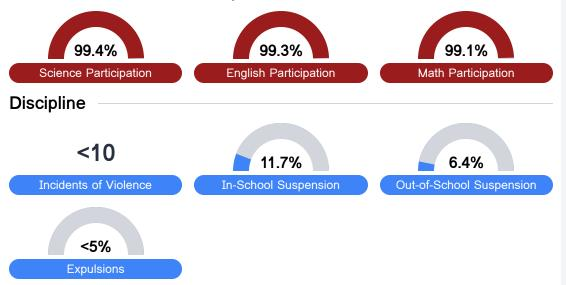
English

Level 1		Level 2		Level 3		Level 4		Level 5	
State	10.8%	State	23.1%	State	31.8%	State	24.6%	State	9.7%
District	7.2%	District	18.9%	District	35.1%	District	29.2%	District	9.5%
School	9.8%	School	20.0%	School	36.0%	School	24.3%	School	9.9%
Minimal		Basic		Passing		Proficient		Advanced	

Science

Level 1		Level 2		Level 3		Level 4		Level 5	
State	13.8%	State	14.5%	State	23.4%	State	32.7%	State	15.7%
District	10.0%	District	15.4%	District	27.0%	District	34.4%	District	13.2%
School	11.7%	School	20.2%	School	31.7%	School	29.8%	School	6.7%
Minimal		Basic		Passing		Proficient		Advanced	

Student Assessment Participation



^{*} Source: 2017-2018 Civil Rights Data Collection

Other Data 16.8 % Chronic Absenteeism \$8,493.74 Per-Pupil Expenditure



Post-Secondary Enrollment



49.3%

Advanced Course Participation

