


B South Jones High School Jones County School District

 313 Anderson Street
Ellisville, MS 39437

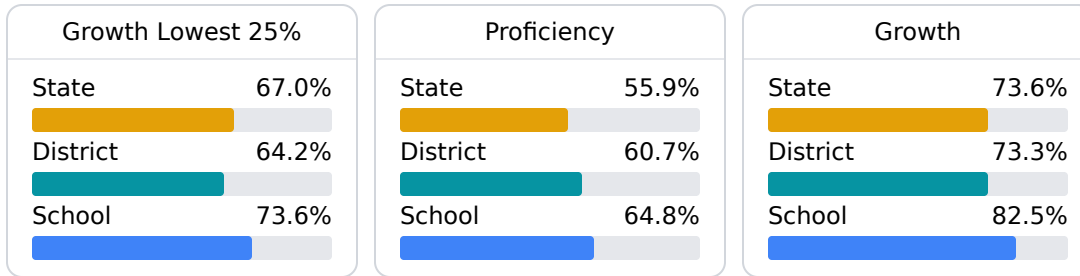
 Catherine Ladner
cldadner@jonesk12.org

School Accountability Grade Components

Mississippi's accountability system assigns "A" through "F" letter grades for schools and districts. Grades are based on student achievement, student growth, student participation in testing, and other academic measures.

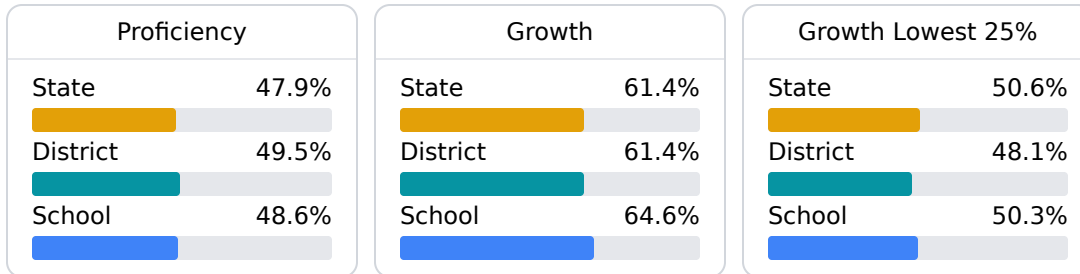
Math

Measurements of student performance on the statewide math assessment.



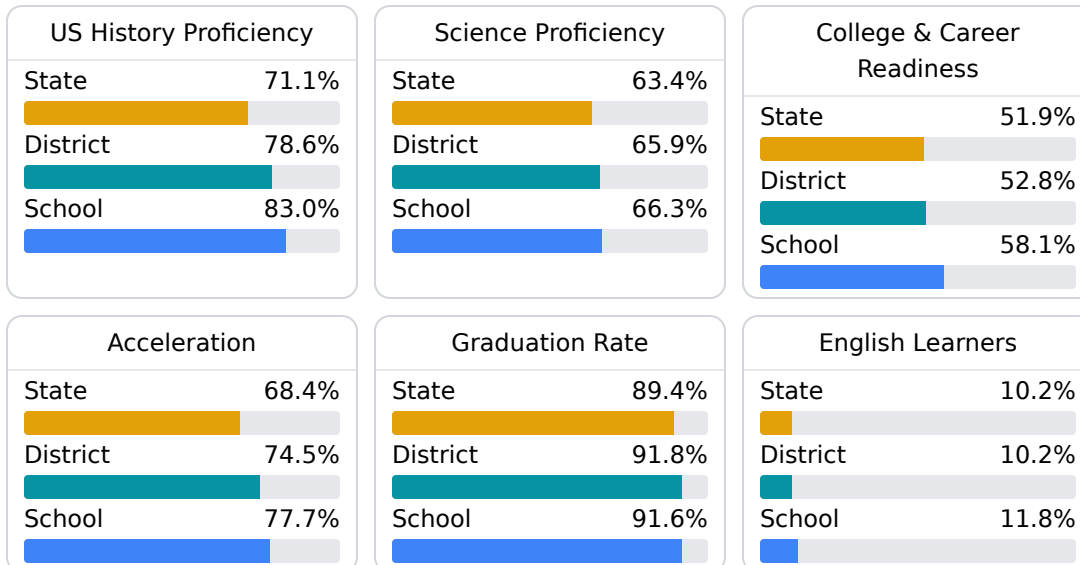
English

Measurements of student performance on the statewide English language arts (ELA) assessment.



Other Measures

Other measurements of student performance that factor into the accountability grade.



Teacher Data

94.0

Teachers



80.0%

Experienced Teachers

0.0%

Provisional Teachers

99.9%

In-Field Teachers

Detailed Assessment and Other Data

Student Performance

The following information shows each level of student performance on statewide assessments.

Math

Level 1	Level 2	Level 3	Level 4	Level 5
State 0-10%	State 11-20%	State 21-30%	State 31-40%	State 11-20%
District 0-10%	District 11-20%	District 21-30%	District 31-40%	District 11-20%
School 0-10%	School 11-20%	School 21-30%	School 41-50%	School 21-30%
Minimal	Basic	Passing	Proficient	Advanced

English

Level 1	Level 2	Level 3	Level 4	Level 5
State 9.1%	State 17.9%	State 27.3%	State 28.8%	State 16.9%
District 7.9%	District 16.1%	District 29.0%	District 30.7%	District 16.3%
School 8.7%	School 16.6%	School 30.7%	School 27.7%	School 16.4%
Minimal	Basic	Passing	Proficient	Advanced

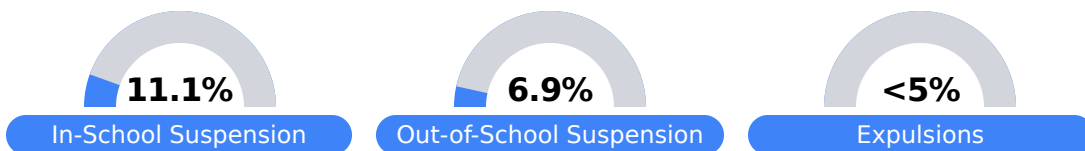
Science

Level 1	Level 2	Level 3	Level 4	Level 5
State 11.2%	State 11.0%	State 19.5%	State 34.8%	State 23.5%
District 10.3%	District 9.2%	District 19.9%	District 37.5%	District 23.2%
School 14.8%	School 12.0%	School 17.0%	School 34.1%	School 22.0%
Minimal	Basic	Passing	Proficient	Advanced

Student Assessment Participation



Discipline



Other Data



29.4%

Chronic Absenteeism



73.3%

Post-Secondary Enrollment



81.2%

Advanced Course Participation