

## School Report Card 2017 - 2018

For more detailed information, please visit <a href="https://msrc.mdek12.org">https://msrc.mdek12.org</a>.



# South Jones High School

Jones County School District



313 Anderson Street Ellisville, MS 39437



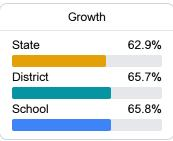
Catherine Ladner cdladner@jonesk12.org

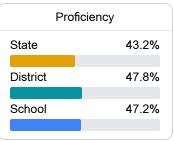
### **School Accountability Grade Components**

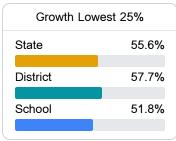
Mississippi's accountability system assigns "A" through "F" letter grades for schools and districts. Grades are based on student achievement, student growth, student participation in testing, and other academic measures.

### Math

Measurements of student performance on the statewide math assessment.



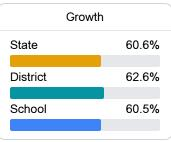


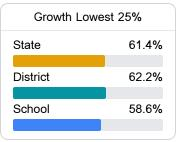


### **English**

Measurements of student performance on the statewide English language arts (ELA) assessment.

Proficie	ency
State	39.8%
District	43.6%
School	39.9%

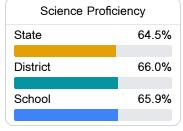


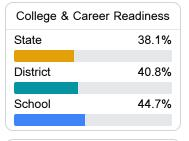


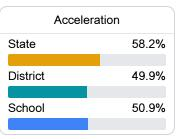
### Other Measures

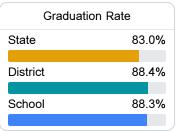
Other measurements of student performance that factor into the accountability grade.

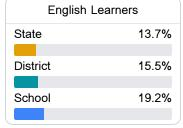
US History Proficiency	
State	53.9%
District	62.3%
School	71.6%





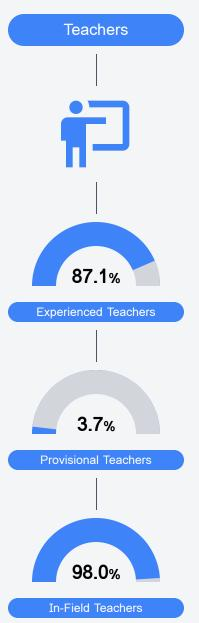






### **Teacher Data**

81.1



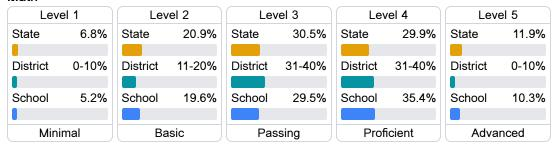


### **Detailed Assessment and Other Data**

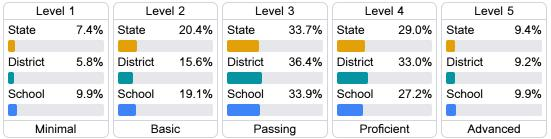
### Student Performance

The following information shows each level of student performance on statewide assessments.

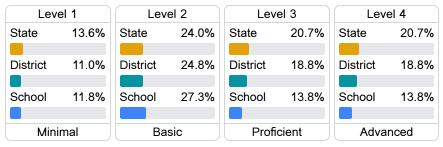
### Math



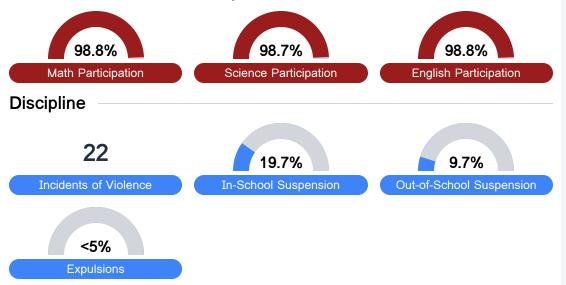
### **English**



### Science



### **Student Assessment Participation**



<sup>\*</sup> Source: 2017-2018 Civil Rights Data Collection

# Other Data 30.5 % Chronic Absenteeism \$7,508.85



Per-Pupil Expenditure

Post-Secondary Enrollment



46.7%

Advanced Course Participation

