

School Report Card 2023 - 2024

For more detailed information, please visit https://msrc.mdek12.org.



Northeast Jones High School

Jones County School District



68 Northeast Drive Laurel, MS 39443



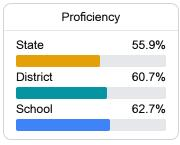
Jennifer Lowery jhlowery@jonesk12.org

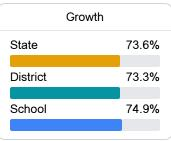
School Accountability Grade Components

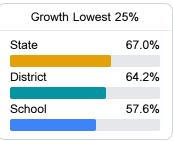
Mississippi's accountability system assigns "A" through "F" letter grades for schools and districts. Grades are based on student achievement, student growth, student participation in testing, and other academic measures.

Math

Measurements of student performance on the statewide math assessment.



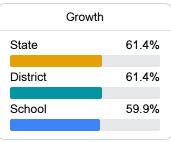




English

Measurements of student performance on the statewide English language arts (ELA) assessment.

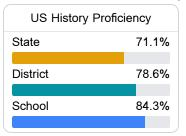
Profici	iency
State	47.9%
District	49.5%
School	39.5%

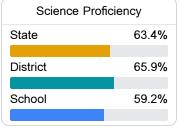


Growth Lowest 25%						
State	50.6%					
District	48.1%					
School	51.4%					

Other Measures

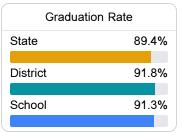
Other measurements of student performance that factor into the accountability grade.






College & Career Readiness							
State	51.9%						
District	52.8%						
School	58.1%						

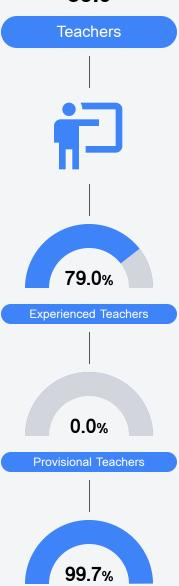
Accelera	ation
State	68.4%
District	74.5%
School	85.9%





Teacher Data

89.0



In-Field Teachers

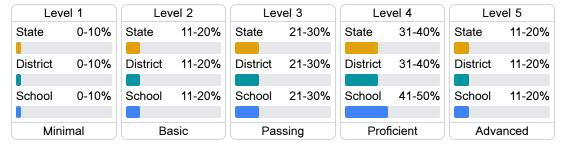


Detailed Assessment and Other Data

Student Performance

The following information shows each level of student performance on statewide assessments.

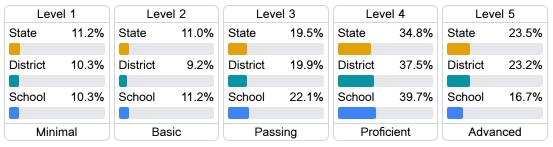
Math



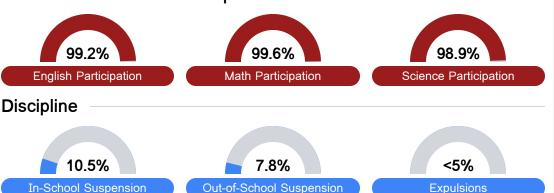
English

Level 1		Level 2		Level 3		Level 4		Level 5	
State	9.1%	State	17.9%	State	27.3%	State	28.8%	State	16.9%
District	7.9%	District	16.1%	District	29.0%	District	30.7%	District	16.3%
School	7.2%	School	19.8%	School	36.3%	School	22.1%	School	14.6%
Minimal		Ва	sic	Passing		Proficient		Advanced	

Science



Student Assessment Participation







Chronic Absenteeism



\$12,755.45

Per-Pupil Expenditure



64.6 %

Post-Secondary Enrollment



79.5%

Advanced Course Participation

