

## School Report Card 2023 - 2024

For more detailed information, please visit https://msrc.mdek12.org.



# **Bay Springs High School**

West Jasper Consolidated Schools



510 HWY 18 Bay Springs, MS 39422



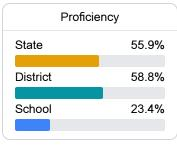
Denika McLaurin dmclaurin@westjasper.org

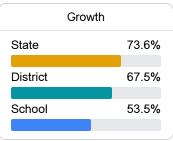
## School Accountability Grade Components

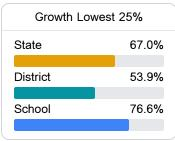
Mississippi's accountability system assigns "A" through "F" letter grades for schools and districts. Grades are based on student achievement, student growth, student participation in testing, and other academic measures.

#### Math

Measurements of student performance on the statewide math assessment.

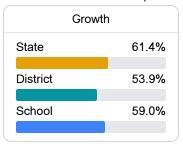


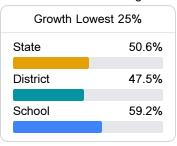




## **English**

Measurements of student performance on the statewide English language arts (ELA) assessment.

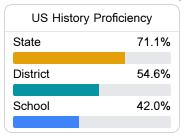


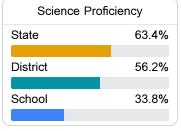


	Profi	ciency		
State			47.9%	
District			43.1%	
School			25.4%	

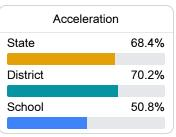
#### Other Measures

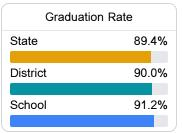
Other measurements of student performance that factor into the accountability grade.

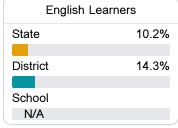




College & Career Readiness						
State	51.9%					
District	46.5%					
School	18.1%					

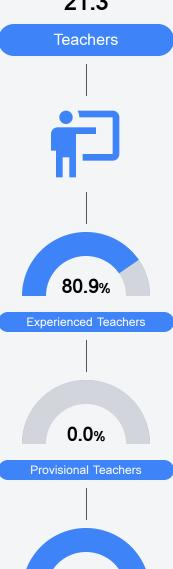






## **Teacher Data**

21.3



99.7%

In-Field Teachers

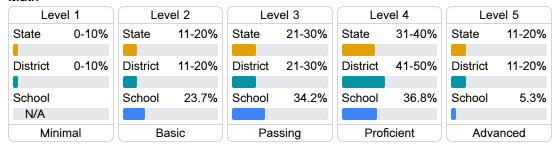


## **Detailed Assessment and Other Data**

#### Student Performance

The following information shows each level of student performance on statewide assessments.

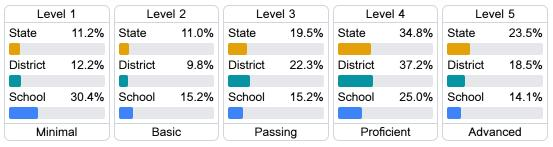
#### Math



#### **English**

Level 1		Level 2		Level 3		Level 4		Level 5	
State	9.1%	State	17.9%	State	27.3%	State	28.8%	State	16.9%
District	8.7%	District	19.3%	District	30.6%	District	27.9%	District	13.6%
School	19.1%	School	29.2%	School	33.7%	School	12.4%	School	5.6%
Minimal		Basic		Passing		Proficient		Advanced	

#### Science



#### Student Assessment Participation

23.2%

**Out-of-School Suspension** 



<5%

**Expulsions** 





Chronic Absenteeism



\$13,674.29

Per-Pupil Expenditure



**57.7** %

Post-Secondary Enrollment



46.1%

Advanced Course Participation