



## Moss Point Kreole Primary School

Moss Point Separate School District



6312 Martin Luther King Blvd  
Moss Point, MS 39563



Jaworski Rankin  
[jrankin@mpsdown.org](mailto:jrankin@mpsdown.org)

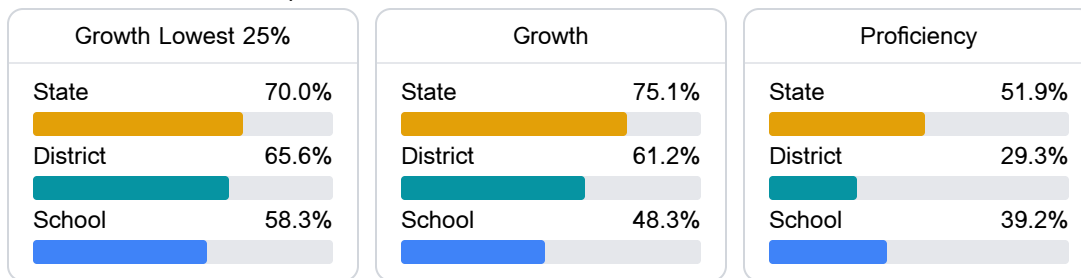
Identified for **Additional Targeted Support and Improvement**

### School Accountability Grade Components

Mississippi's accountability system assigns "A" through "F" letter grades for schools and districts. Grades are based on student achievement, student growth, student participation in testing, and other academic measures.

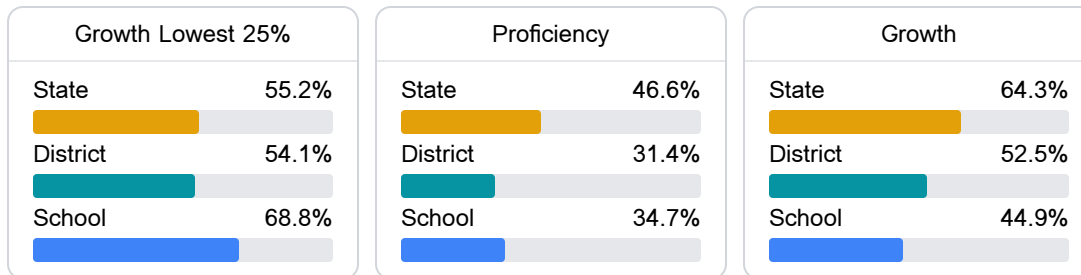
#### Math

Measurements of student performance on the statewide math assessment.



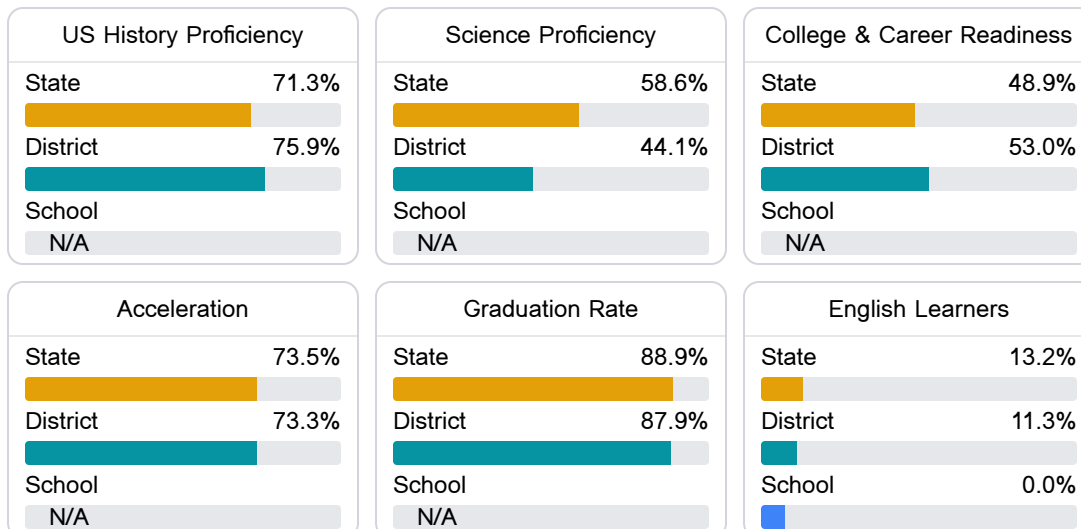
#### English

Measurements of student performance on the statewide English language arts (ELA) assessment.



#### Other Measures

Other measurements of student performance that factor into the accountability grade.



### Teacher Data

24.0

Teachers



63.2%

Experienced Teachers

4.2%

Provisional Teachers

91.7%











In-Field Teachers

## Detailed Assessment and Other Data











## Student Performance

The following information shows each level of student performance on statewide assessments.











## Math

Level 1		Level 2		Level 3		Level 4		Level 5	
State	0-10%	State	11-20%	State	21-30%	State	31-40%	State	11-20%
									
District	12.5%	District	25.7%	District	34.4%	District	21.4%	District	6.1%
									
School	N/A	School	N/A	School	N/A	School	N/A	School	N/A
	Minimal		Basic		Passing		Proficient		Advanced

## English

Level 1		Level 2		Level 3		Level 4		Level 5	
State	8.3%	State	17.0%	State	29.7%	State	29.3%	State	15.7%
									
District	12.5%	District	24.5%	District	32.8%	District	23.2%	District	7.0%
									
School	N/A	School	N/A	School	N/A	School	N/A	School	N/A
	Minimal		Basic		Passing		Proficient		Advanced

## Science

Level 1		Level 2		Level 3		Level 4		Level 5	
State	11.4%	State	11.9%	State	20.8%	State	33.6%	State	22.3%
									
District	14.4%	District	16.8%	District	26.3%	District	31.2%	District	11.3%
									
School	N/A	School	N/A	School	N/A	School	N/A	School	N/A
	Minimal		Basic		Passing		Proficient		Advanced

## Discipline

&lt;10

Incidents of Violence

22.2%

In-School Suspension

8.2%

Out-of-School Suspension

## Other Data



36.9%

Chronic Absenteeism



\$16,999.37

Per-Pupil Expenditure