

## School Report Card 2023 - 2024

For more detailed information, please visit <a href="https://msrc.mdek12.org">https://msrc.mdek12.org</a>.



# Itawamba Attendance Center

Itawamba County School District



488 Little Indian Road Fulton, MS 38843



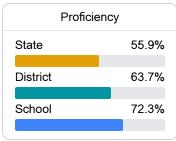
ASHLEY GREER agreer@itawambacountyschools.com

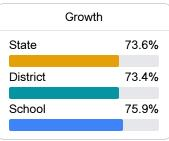
## School Accountability Grade Components

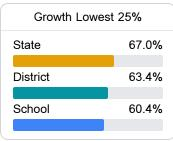
Mississippi's accountability system assigns "A" through "F" letter grades for schools and districts. Grades are based on student achievement, student growth, student participation in testing, and other academic measures.

#### Math

Measurements of student performance on the statewide math assessment.

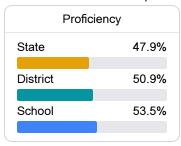


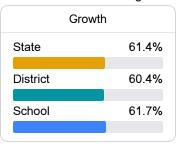




## **English**

Measurements of student performance on the statewide English language arts (ELA) assessment.

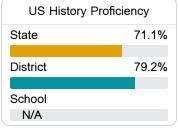


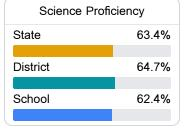


| Growth Lowest 25% |       |  |
|-------------------|-------|--|
| State             | 50.6% |  |
| District          | 50.9% |  |
| School            | 49.8% |  |
|                   |       |  |

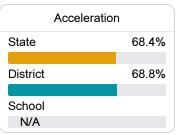
#### Other Measures

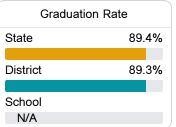
Other measurements of student performance that factor into the accountability grade.

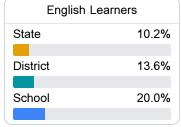




| College & Career Readiness |       |
|----------------------------|-------|
| State                      | 51.9% |
| District                   | 64.0% |
| School<br>N/A              |       |

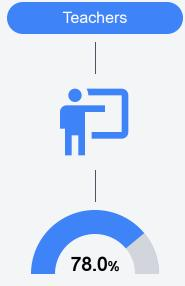






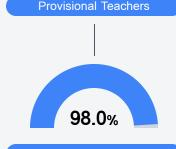
### **Teacher Data**

77.1





Experienced Teachers





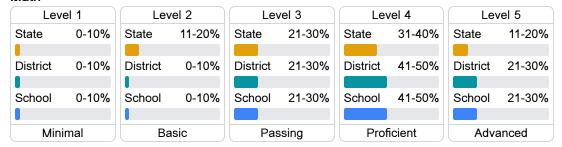


## **Detailed Assessment and Other Data**

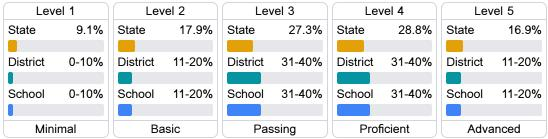
#### Student Performance

The following information shows each level of student performance on statewide assessments.

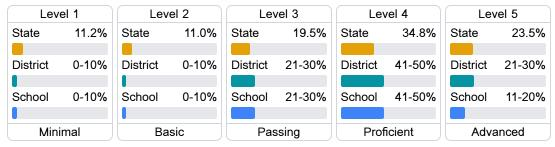
#### Math



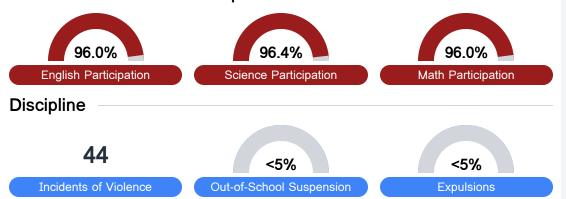
#### **English**



#### Science



## Student Assessment Participation







Chronic Absenteeism



\$8,579.79

Per-Pupil Expenditure



<5%

Advanced Course Participation