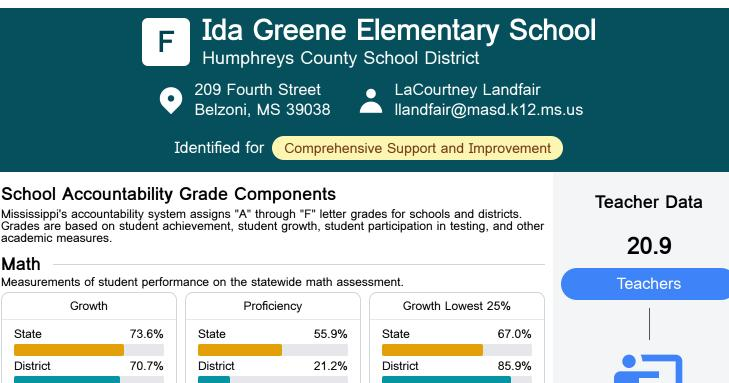


School Report Card 2023 - 2024

For more detailed information, please visit https://msrc.mdek12.org.



School

53.1%

English

Math

State

District

School

27.6%

Measurements of student performance on the statewide English language arts (ELA) assessment.

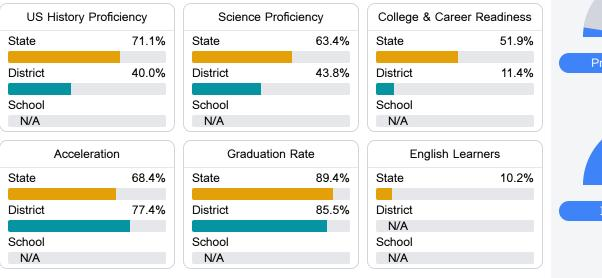
11.0%

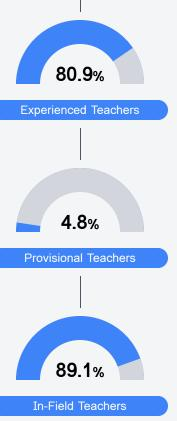
School

| Growth Lowest 25% | | Proficiency | | Growth | |
|-------------------|----------------|-------------------------------|---|---|--|
| 50.6% | State | 47.9% | State | 61.4% | |
| 54.4% | District | 17.4% | District | 51.3% | |
| 37.0% | School | 21.8% | School | 34.9% | |
| | 50.6% 54.4% | 50.6% State 54.4% District | 50.6% State 47.9% 54.4% District 17.4% | 50.6% State 47.9% State 54.4% District 17.4% District | |

Other Measures

Other measurements of student performance that factor into the accountability grade.





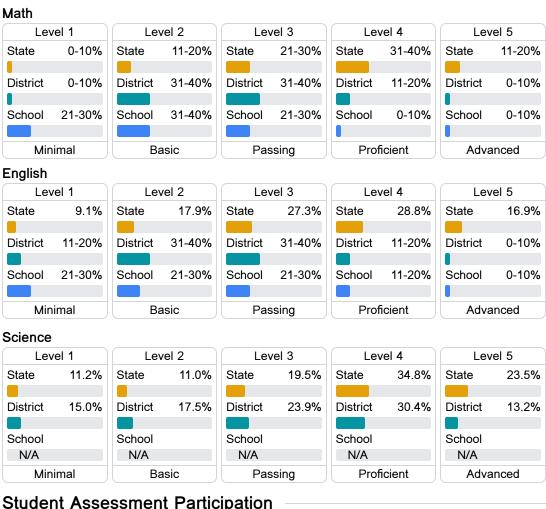
To access user guide and see more detailed information, please visit https://msrc.mdek12.org. Last updated 04/07/2025.



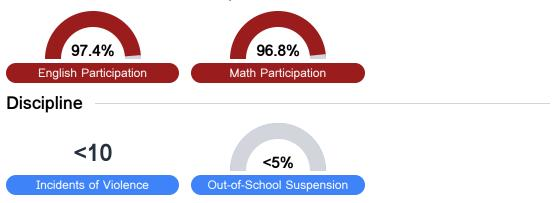
Detailed Assessment and Other Data

Student Performance

The following information shows each level of student performance on statewide assessments.



Student Assessment Participation



Other Data



Chronic Absenteeism

\$14,922.15 Per-Pupil Expenditure

