

School Report Card 2022 - 2023

For more detailed information, please visit https://msrc.mdek12.org.



School Accountability Grade Components

Mississippi's accountability system assigns "A" through "F" letter grades for schools and districts. Grades are based on student achievement, student growth, student participation in testing, and other academic measures.

Teacher Data

25.2

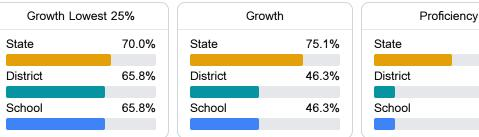
51.9%

13.7%

13.7%

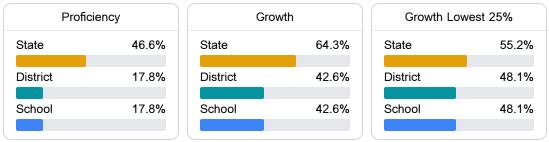
Math

Measurements of student performance on the statewide math assessment.



English

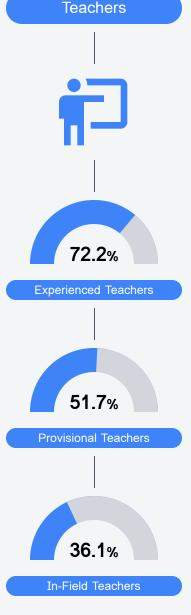
Measurements of student performance on the statewide English language arts (ELA) assessment.



Other Measures

Other measurements of student performance that factor into the accountability grade.

US History Proficiency		Science Proficiency		College & Career Readine	
State	71.3%	State	58.6%	State	48.
District		District	18.7%	District	
N/A				N/A	
School		School	18.7%	School	
N/A				N/A	
Acceleration		Graduation Rate		English Learners	
State	73.5%	State	88.9%	State	13.
District		District		District	
N/A		N/A		N/A	
School		School		School	
N/A		N/A		N/A	



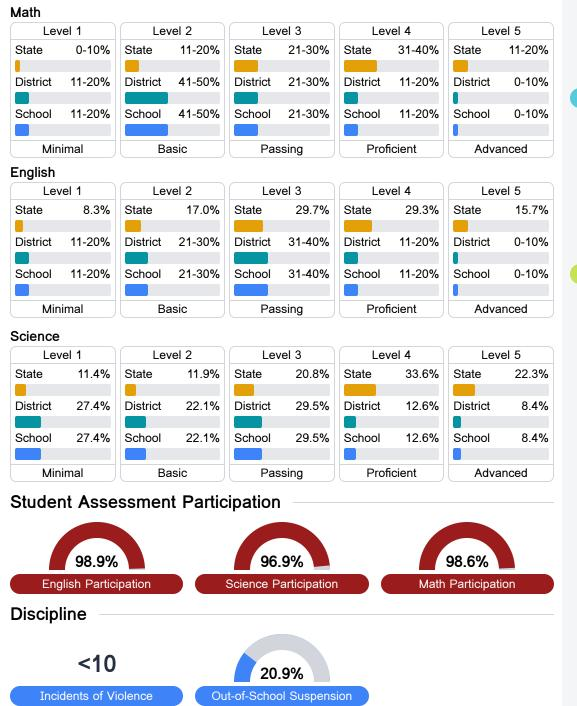
To access user guide and see more detailed information, please visit https://msrc.mdek12.org. Last updated 04/07/2025.



Detailed Assessment and Other Data

Student Performance

The following information shows each level of student performance on statewide assessments.



Other Data



Chronic Absenteeism

\$12,426.14 Per-Pupil Expenditure

