

School Report Card 2023 - 2024

For more detailed information, please visit https://msrc.mdek12.org.



Raymond High School

Hinds County School District



14050 HWY 18 Raymond, MS 39154



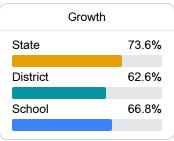
Charles Willis cwillis@hinds.k12.ms.us

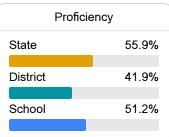
School Accountability Grade Components

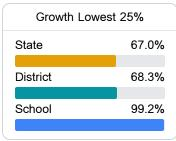
Mississippi's accountability system assigns "A" through "F" letter grades for schools and districts. Grades are based on student achievement, student growth, student participation in testing, and other academic measures.

Math

Measurements of student performance on the statewide math assessment.

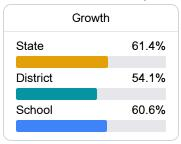


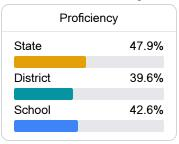




English

Measurements of student performance on the statewide English language arts (ELA) assessment.



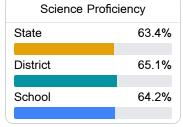


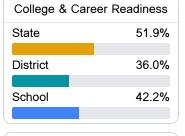
| • , , | |
|-------------------|-------|
| Growth Lowest 25% | |
| State | 50.6% |
| District | 48.6% |
| School | 42.7% |
| | |

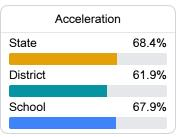
Other Measures

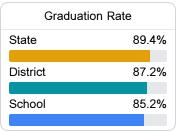
Other measurements of student performance that factor into the accountability grade.

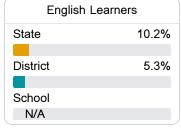
| US History Proficiency | |
|------------------------|-------|
| State | 71.1% |
| District | 72.2% |
| School | 69.1% |
| | |





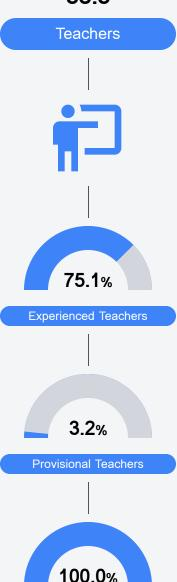






Teacher Data

38.3



In-Field Teachers



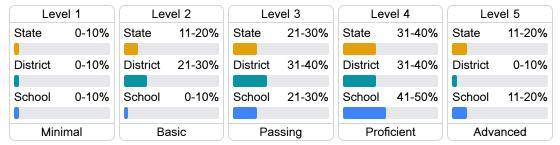
Raymond High School

Detailed Assessment and Other Data

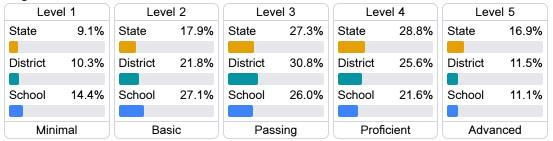
Student Performance

The following information shows each level of student performance on statewide assessments.

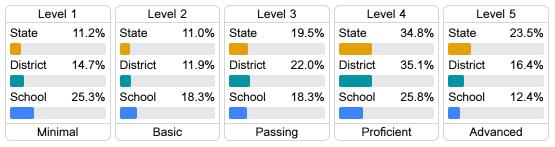
Math



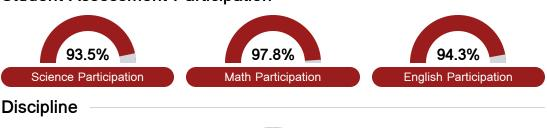
English



Science



Student Assessment Participation









Chronic Absenteeism



\$11,979.94

Per-Pupil Expenditure



Post-Secondary Enrollment



Advanced Course Participation