



B Carver Middle School Hinds County School District

 560 Port Gibson St.
Raymond, MS 39154

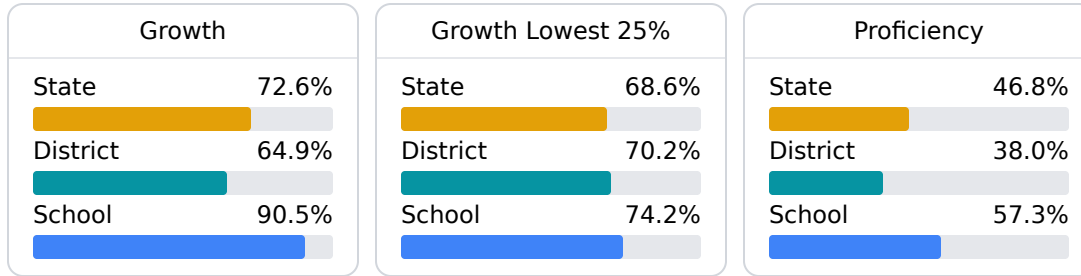
 Daffonie Moore
dmoore1@hinds.k12.ms.us

School Accountability Grade Components

Mississippi's accountability system assigns "A" through "F" letter grades for schools and districts. Grades are based on student achievement, student growth, student participation in testing, and other academic measures. COVID - 19 pandemic disruptions continue to be reflected in 2021 - 2022 accountability data, particularly growth data.

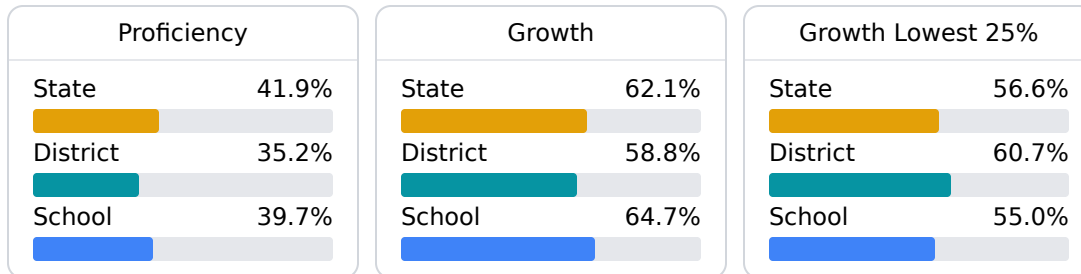
Math

Measurements of student performance on the statewide math assessment.



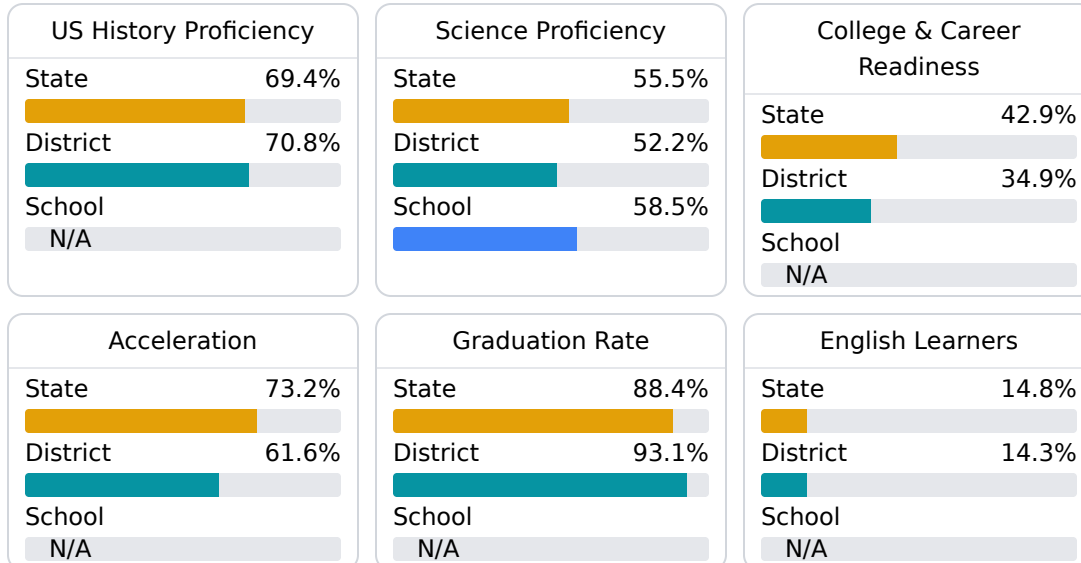
English

Measurements of student performance on the statewide English language arts (ELA) assessment.



Other Measures

Other measurements of student performance that factor into the accountability grade.



Teacher Data

14.0

Teachers



66.7%

Experienced Teachers

13.7%

Provisional Teachers

56.7%

In-Field Teachers

Detailed Assessment and Other Data

Student Performance

The following information shows each level of student performance on statewide assessments.

Math

Level 1		Level 2		Level 3		Level 4		Level 5	
State	7.0%	State	19.3%	State	27.3%	State	31.5%	State	15.0%
District	7.9%	District	24.4%	District	30.2%	District	27.0%	District	10.5%
School	7.0%	School	13.9%	School	20.9%	School	36.5%	School	21.7%
Minimal		Basic		Passing		Proficient		Advanced	

English

Level 1		Level 2		Level 3		Level 4		Level 5	
State	8.6%	State	18.9%	State	31.3%	State	29.1%	State	12.1%
District	7.9%	District	22.5%	District	35.1%	District	27.1%	District	7.4%
School	8.8%	School	13.2%	School	37.7%	School	30.7%	School	9.7%
Minimal		Basic		Passing		Proficient		Advanced	

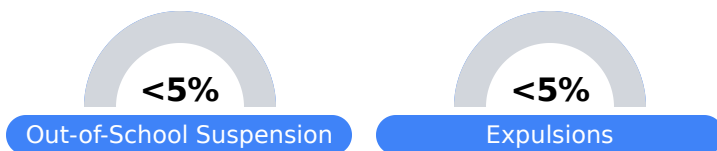
Science

Level 1		Level 2		Level 3		Level 4		Level 5	
State	11.0%	State	12.4%	State	22.5%	State	34.7%	State	19.4%
District	10.4%	District	13.0%	District	25.8%	District	35.1%	District	15.8%
School	12.5%	School	7.8%	School	20.3%	School	39.1%	School	20.3%
Minimal		Basic		Passing		Proficient		Advanced	

Student Assessment Participation



Discipline



Other Data



26.2%

Chronic Absenteeism



\$17,499.59

Per-Pupil Expenditure