

School Report Card 2020 - 2021

For more detailed information, please visit https://msrc.mdek12.org.



School Accountability Grade Components

Mississippi's accountability system assigns "A" through "F" letter grades for schools and districts. Grades are based on student achievement, student growth, student participation in testing, and other academic measures. COVID - 19 pandemic disruptions continue to be reflected in 2021 - 2022 accountability data, particularly growth data.

Teacher Data

Teachers

76.4%

Math

Measurements of student performance on the statewide math assessment.

| Proficiency | |
|-------------|-------|
| State | 36.0% |
| District | 56.6% |
| School | 54.5% |
| | |

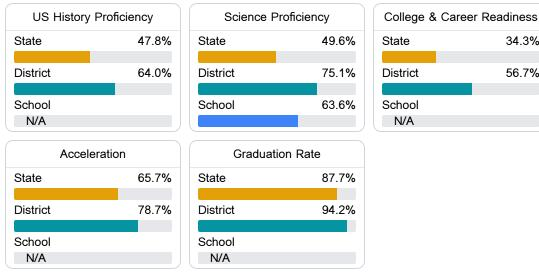
English

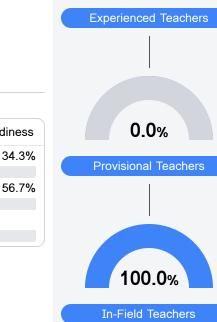
Measurements of student performance on the statewide English language arts (ELA) assessment.

| Proficiency | | |
|-------------|-------|--|
| State | 35.0% | |
| District | 51.3% | |
| School | 49.4% | |
| | | |

Other Measures

Other measurements of student performance that factor into the accountability grade.





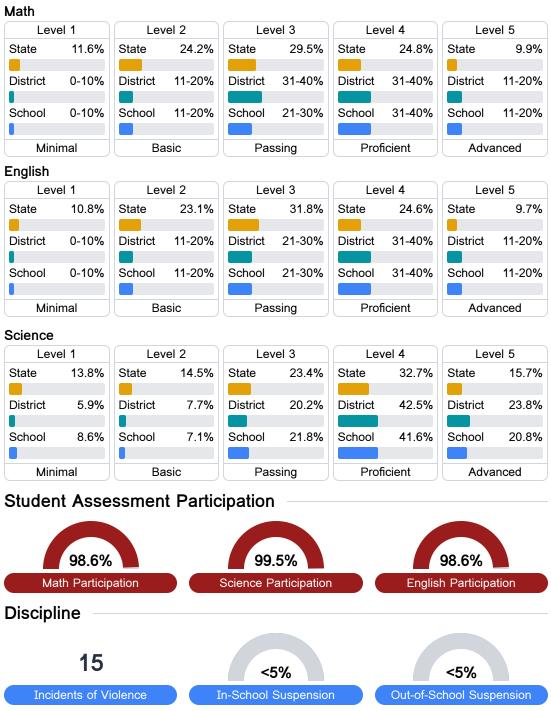
To access user guide and see more detailed information, please visit https://msrc.mdek12.org. Last updated 04/07/2025.



Detailed Assessment and Other Data

Student Performance

The following information shows each level of student performance on statewide assessments.





-

Other Data

Chronic Absenteeism

28.6%

\$9,276.68 Per-Pupil Expenditure

