

School Report Card 2022 - 2023

For more detailed information, please visit https://msrc.mdek12.org.



1825 Popps Ferry Road Biloxi, MS 39532

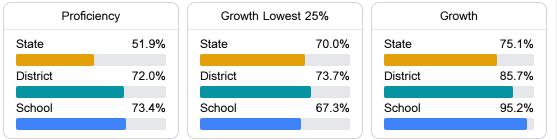
- Allison Merit
- allison.merit@biloxischools.net

School Accountability Grade Components

Mississippi's accountability system assigns "A" through "F" letter grades for schools and districts. Grades are based on student achievement, student growth, student participation in testing, and other academic measures.

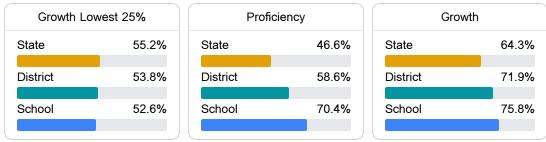
Math

Measurements of student performance on the statewide math assessment.



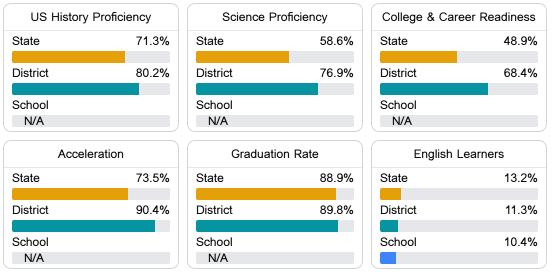
English

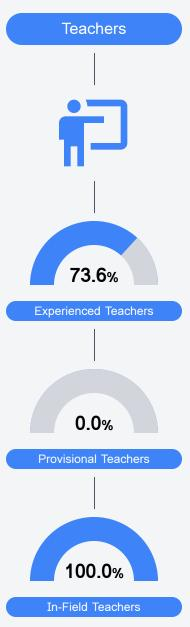
Measurements of student performance on the statewide English language arts (ELA) assessment.



Other Measures

Other measurements of student performance that factor into the accountability grade.





Teacher Data

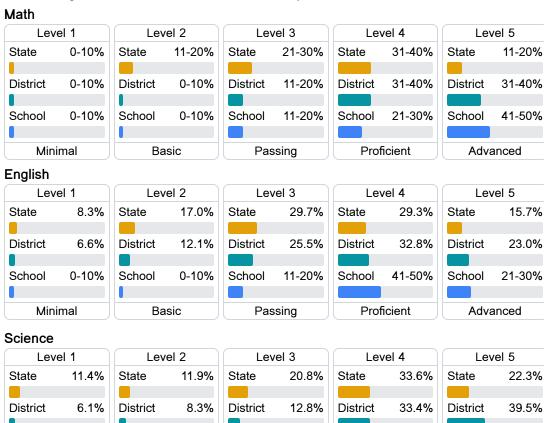
48.6



Detailed Assessment and Other Data

Student Performance

The following information shows each level of student performance on statewide assessments.





Other Data

10.5 %

Chronic Absenteeism

\$10,936.41 Per-Pupil Expenditure

Level I		Level Z		Level 5		Level 4		Level 5	
11.4%	State	11.9%	State	20.8%	State	33.6%	State	22.3%	
6.1%	District	8.3%	District	12.8%	District	33.4%	District	39.5%	
	School		School		School		School		
	N/A		N/A		N/A		N/A		
Minimal		Basic		Passing		Proficient		Advanced	
	11.4% 6.1%	11.4% State 6.1% District School N/A	11.4% State 11.9% 6.1% District 8.3% School N/A	11.4%State11.9%State6.1%District8.3%DistrictSchoolN/ASchoolN/A	11.4%State11.9%State20.8%6.1%District8.3%District12.8%SchoolN/ASchoolN/A	11.4% State 11.9% State 20.8% State 6.1% District 8.3% District 12.8% District School N/A N/A School N/A	11.4%State11.9%State20.8%State33.6%6.1%District8.3%District12.8%District33.4%SchoolSchoolSchoolN/ASchoolN/A	11.4% State 11.9% State 20.8% State 33.6% State 6.1% District 8.3% District 12.8% District 33.4% District School N/A N/A N/A N/A School N/A	

Student Assessment Participation

