

# School Report Card 2018 - 2019

For more detailed information, please visit https://msrc.mdek12.org.



# Diberville Middle School

Harrison County School District



3320 WARRIOR DRIVE Diberville, MS 39540



Matthew Elias melias@harrison.k12.ms.us

Identified for

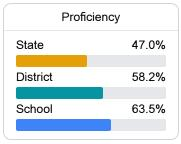
Additional Targeted Support and Improvement

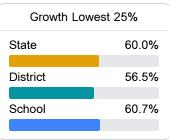
# School Accountability Grade Components

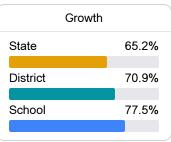
Mississippi's accountability system assigns "A" through "F" letter grades for schools and districts. Grades are based on student achievement, student growth, student participation in testing, and other academic measures.

### Math

Measurements of student performance on the statewide math assessment.

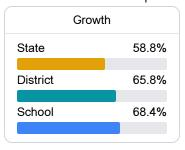


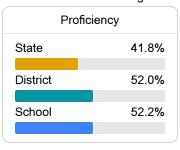


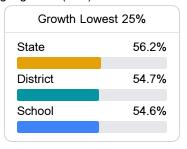


# **English**

Measurements of student performance on the statewide English language arts (ELA) assessment.



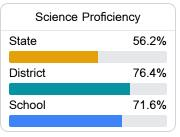


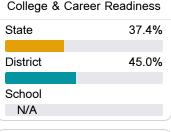


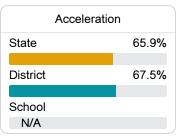
### Other Measures

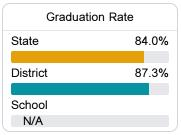
Other measurements of student performance that factor into the accountability grade.

US History Proficiency						
State	55.7%					
District	69.0%					
School N/A						





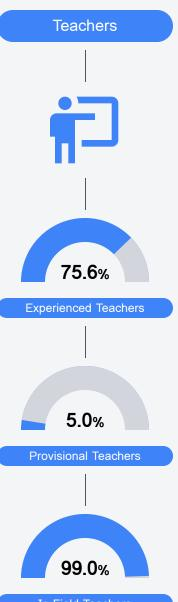




English Learners							
State	17.0%						
District	14.2%						
School	26.9%						

### **Teacher Data**

54.2



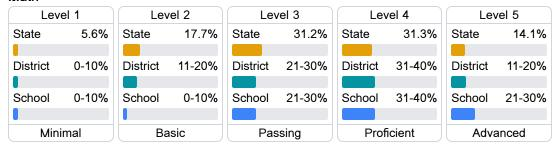


### **Detailed Assessment and Other Data**

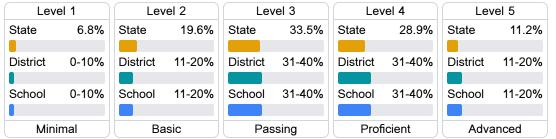
### Student Performance

The following information shows each level of student performance on statewide assessments.

### Math



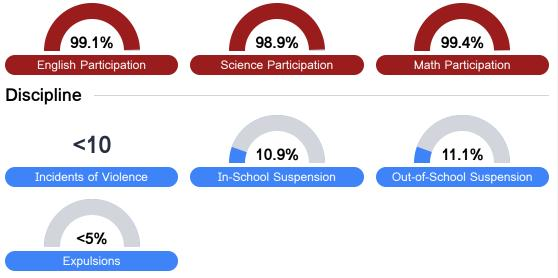
### English



### Science

Level 1		Level 2		Level 3		Level 4		Level 5	
State	10.3%	State	13.6%	State	23.4%	State	36.0%	State	16.7%
District	6.4%	District	10.1%	District	18.8%	District	40.7%	District	24.0%
School	6.2%	School	9.5%	School	20.0%	School	43.0%	School	21.4%
Minimal		Ba	sic	Passing		Proficient		Advanced	

# **Student Assessment Participation**



<sup>\*</sup> Source: 2017-2018 Civil Rights Data Collection

# Other Data 11.0 % Chronic Absenteeism

\$7,517.02

Per-Pupil Expenditure