

School Report Card 2022 - 2023

For more detailed information, please visit https://msrc.mdek12.org.



George County High School

George County School District



9284 HWY 63S Lucedale, MS 39452



Sidney Taylor sidney.taylor@gcsd.us

Identified for

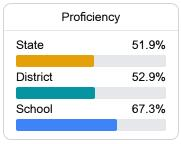
Additional Targeted Support and Improvement

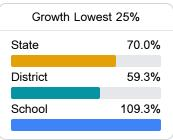
School Accountability Grade Components

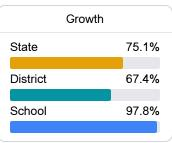
Mississippi's accountability system assigns "A" through "F" letter grades for schools and districts. Grades are based on student achievement, student growth, student participation in testing, and other academic measures.

Math

Measurements of student performance on the statewide math assessment.

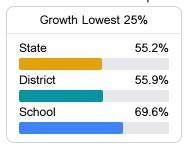


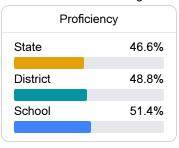


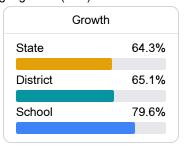


English

Measurements of student performance on the statewide English language arts (ELA) assessment.



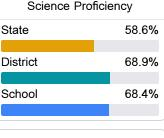


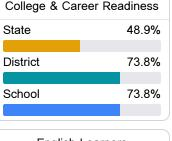


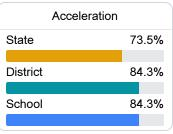
Other Measures

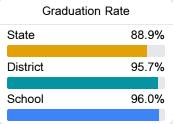
Other measurements of student performance that factor into the accountability grade.

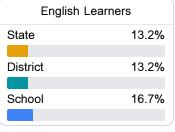
US History Proficiency	
State	71.3%
District	71.4%
School	71.4%





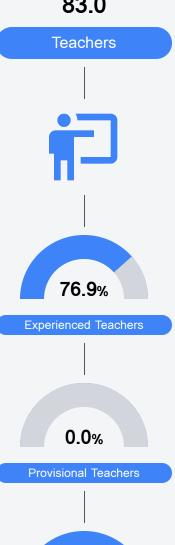






Teacher Data

83.0







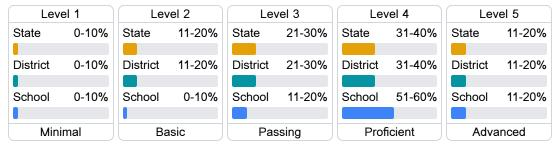
George County High School

Detailed Assessment and Other Data

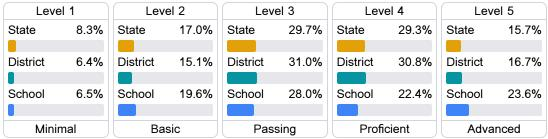
Student Performance

The following information shows each level of student performance on statewide assessments.

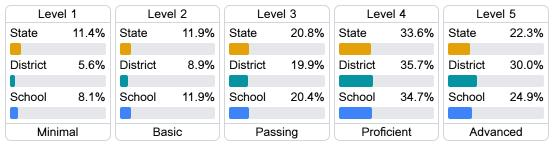
Math



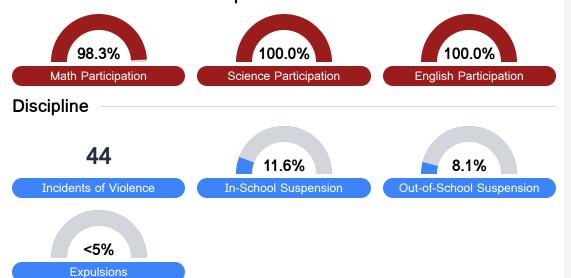
English



Science



Student Assessment Participation







Chronic Absenteeism



\$10,683.93

Per-Pupil Expenditure



57.6%

Post-Secondary Enrollment



53.7%

Advanced Course Participation

