

## School Report Card 2023 - 2024

For more detailed information, please visit https://msrc.mdek12.org.



# Hattiesburg High School

Hattiesburg Public School District



301 HUTCHINSON AVE Hattiesburg, MS 39401



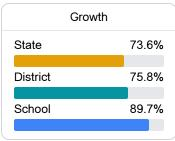
Victor Hubbard victor.hubbard@hattiesburgpsd.com

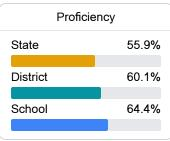
### School Accountability Grade Components

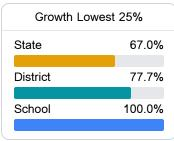
Mississippi's accountability system assigns "A" through "F" letter grades for schools and districts. Grades are based on student achievement, student growth, student participation in testing, and other academic measures.

#### Math

Measurements of student performance on the statewide math assessment.

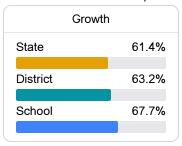


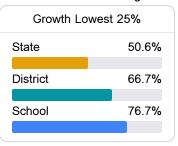


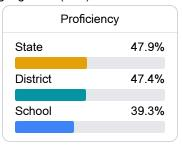


#### **English**

Measurements of student performance on the statewide English language arts (ELA) assessment.



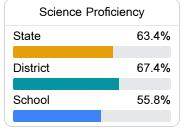




#### Other Measures

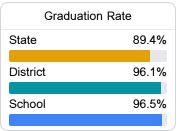
Other measurements of student performance that factor into the accountability grade.

US History Proficiency	
State	71.1%
District	69.2%
School	69.2%



College & Career Readiness	
State	51.9%
District	57.5%
School	57.5%

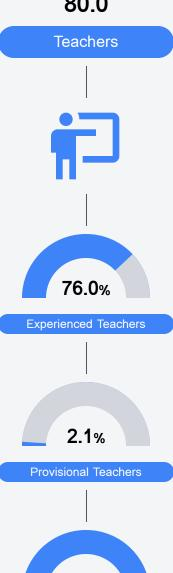
Acceleration		
State	68.4%	
District	66.0%	
School	65.8%	



English Learners		
State	10.2%	
District	12.7%	
School	4.8%	

#### Teacher Data

80.0



98.6%

In-Field Teachers



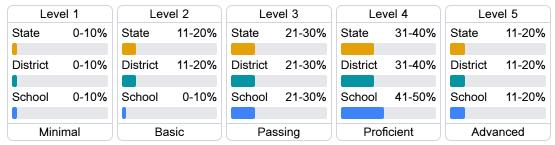
## Hattiesburg High School

#### **Detailed Assessment and Other Data**

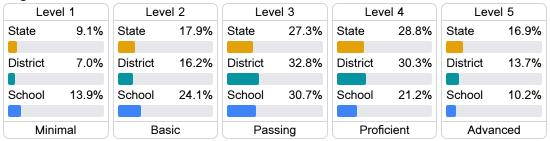
#### Student Performance

The following information shows each level of student performance on statewide assessments.

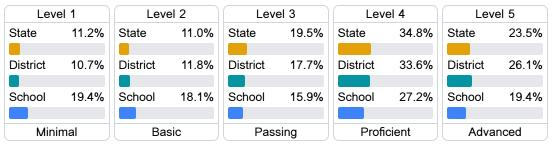
#### Math



#### English



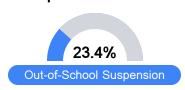
#### Science



#### Student Assessment Participation



### **Discipline**







Chronic Absenteeism



\$15,291.35

Per-Pupil Expenditure



Post-Secondary Enrollment



**Advanced Course** Participation