

School Report Card 2023 - 2024

For more detailed information, please visit https://msrc.mdek12.org.



Center Hill High School

Desoto County School District



13250 KIRK ROAD Olive Branch, MS 38654



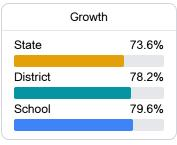
Jason Witt jason.witt@dcsms.org

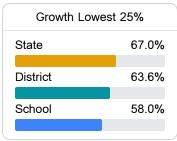
School Accountability Grade Components

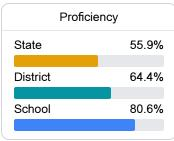
Mississippi's accountability system assigns "A" through "F" letter grades for schools and districts. Grades are based on student achievement, student growth, student participation in testing, and other academic measures.

Math

Measurements of student performance on the statewide math assessment.

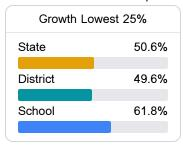


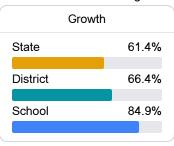


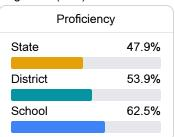


English

Measurements of student performance on the statewide English language arts (ELA) assessment.

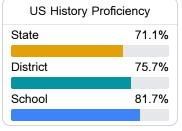


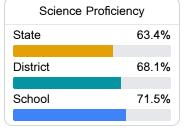




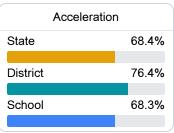
Other Measures

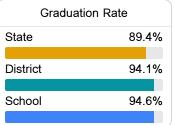
Other measurements of student performance that factor into the accountability grade.

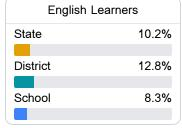




College & Career Readiness						
State	51.9%					
District	56.4%					
School	59.4%					

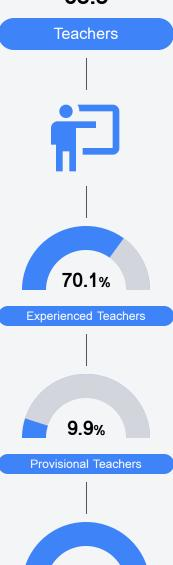






Teacher Data

68.5



98.7%

In-Field Teachers




Center Hill High School

Detailed Assessment and Other Data

Student Performance

The following information shows each level of student performance on statewide assessments.

Math



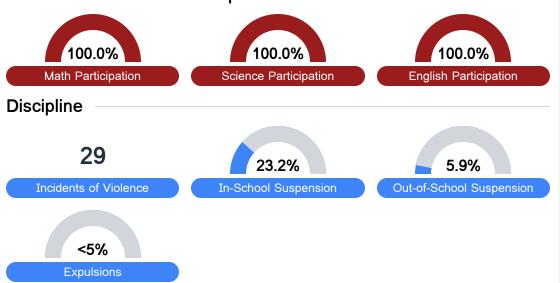
English

Level 1		Level 2		Level 3		Level 4		Level 5	
State	9.1%	State	17.9%	State	27.3%	State	28.8%	State	16.9%
District	7.8%	District	15.6%	District	25.0%	District	30.7%	District	21.0%
School	6.0%	School	16.6%	School	23.2%	School	23.8%	School	30.5%
Minimal		Basic		Passing		Proficient		Advanced	

Science

Level 1		Level 2		Level 3		Level 4		Level 5	
State	11.2%	State	11.0%	State	19.5%	State	34.8%	State	23.5%
District	7.8%	District	8.9%	District	18.0%	District	37.8%	District	27.5%
School	12.2%	School	10.0%	School	14.3%	School	33.7%	School	29.8%
Minimal		Basic		Passing		Proficient		Advanced	

Student Assessment Participation







Chronic Absenteeism



\$10,069.23

Per-Pupil Expenditure



63.9%

Post-Secondary Enrollment



56.0%

Advanced Course Participation

