

## School Report Card 2023 - 2024

For more detailed information, please visit https://msrc.mdek12.org.





90 S. ESHMAN AVENUE West Point, MS 39773



Temeka Shannon temeka.shannon@westpoint.k12.ms.us

Identified for

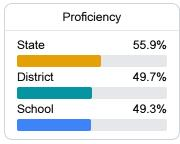
Targeted Support and Improvement

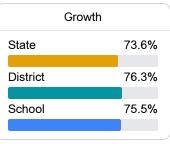
## School Accountability Grade Components

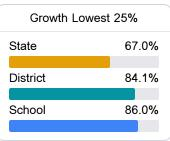
Mississippi's accountability system assigns "A" through "F" letter grades for schools and districts. Grades are based on student achievement, student growth, student participation in testing, and other academic measures.

#### Math

Measurements of student performance on the statewide math assessment.

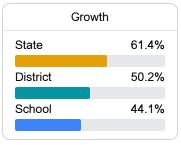


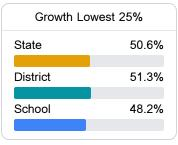


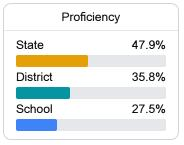


### **English**

Measurements of student performance on the statewide English language arts (ELA) assessment.



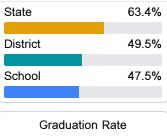




#### Other Measures

Other measurements of student performance that factor into the accountability grade.

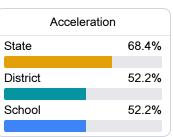
US History Proficiency	
State	71.1%
District	67.0%
School	67.0%

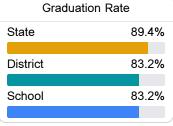


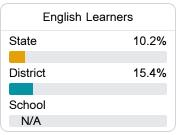
Science Proficiency

College & Career Readilless		
State	51.9%	
District	19.8%	
School	19.8%	
English Learners		

College & Carper Readiness

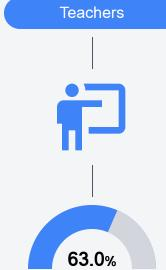






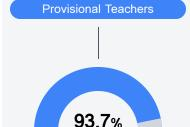
### **Teacher Data**

71.8





**Experienced Teachers** 







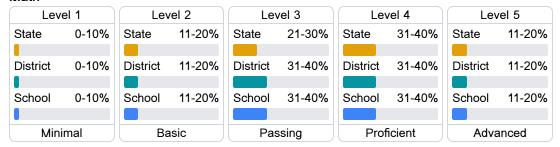
# West Point High School

#### **Detailed Assessment and Other Data**

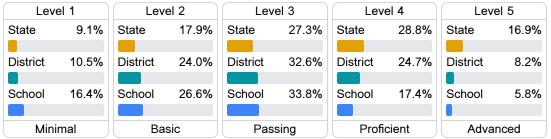
#### Student Performance

The following information shows each level of student performance on statewide assessments.

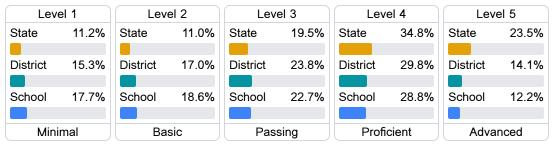
#### Math



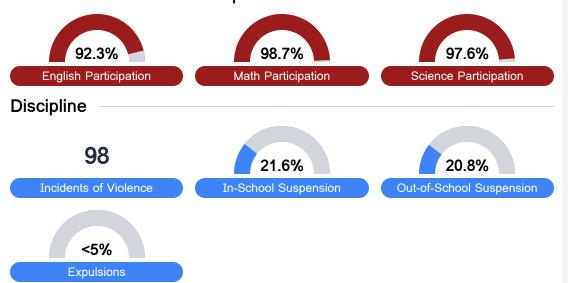
#### English



#### Science



#### Student Assessment Participation







Chronic Absenteeism



\$13,317.98

Per-Pupil Expenditure



68.1%

Post-Secondary Enrollment



38.9%

Advanced Course Participation

