

School Report Card 2017 - 2018

For more detailed information, please visit https://msrc.mdek12.org.



Ackerman Elementary

Choctaw County School District



8475 MS HWY 15 Ackerman, MS 39735



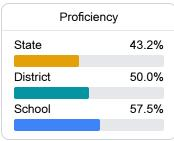
Samantha Kelly samanthakelly@choctawsd.ms

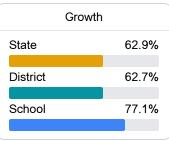
School Accountability Grade Components

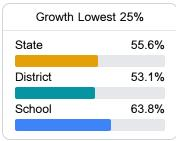
Mississippi's accountability system assigns "A" through "F" letter grades for schools and districts. Grades are based on student achievement, student growth, student participation in testing, and other academic measures.

Math

Measurements of student performance on the statewide math assessment.

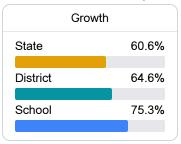


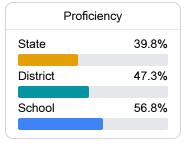


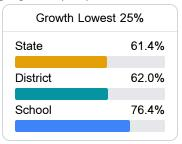


English

Measurements of student performance on the statewide English language arts (ELA) assessment.

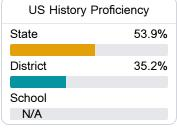


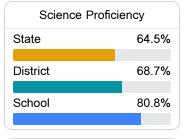


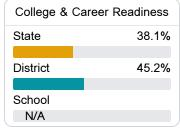


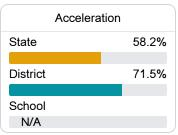
Other Measures

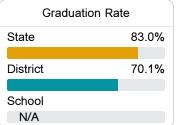
Other measurements of student performance that factor into the accountability grade.

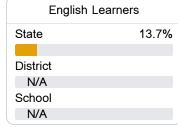






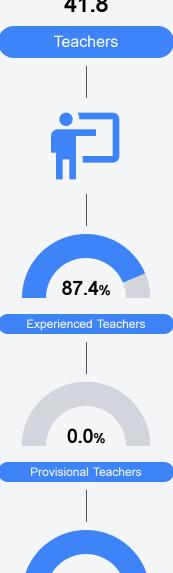






Teacher Data

41.8



100.0%

In-Field Teachers



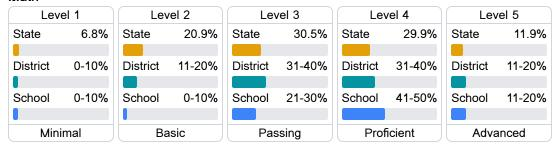
Ackerman Elementary

Detailed Assessment and Other Data

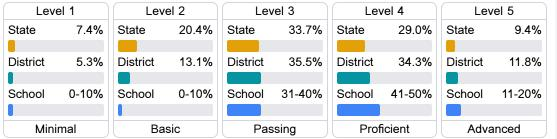
Student Performance

The following information shows each level of student performance on statewide assessments.

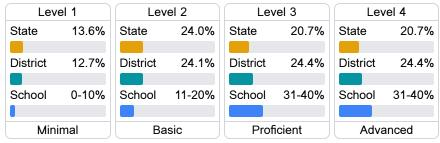
Math



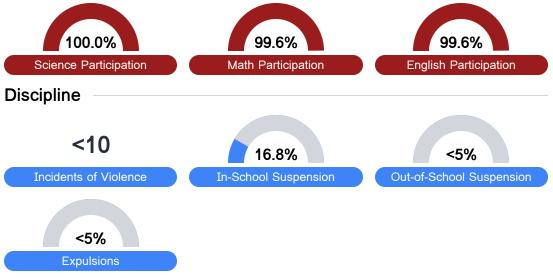
English



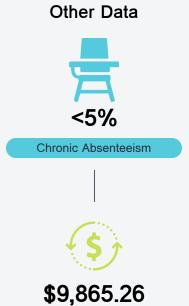
Science



Student Assessment Participation



^{*} Source: 2017-2018 Civil Rights Data Collection



Per-Pupil Expenditure