

School Report Card 2017 - 2018

For more detailed information, please visit https://msrc.mdek12.org.



Ashland Middle-High School

Benton County School District



101 School Street Ashland, MS 38603



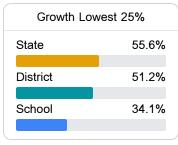
Christopher Bush cbush@benton.k12.ms.us

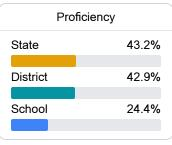
School Accountability Grade Components

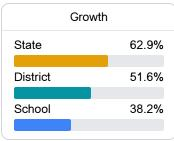
Mississippi's accountability system assigns "A" through "F" letter grades for schools and districts. Grades are based on student achievement, student growth, student participation in testing, and other academic measures.

Math

Measurements of student performance on the statewide math assessment.

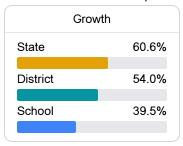


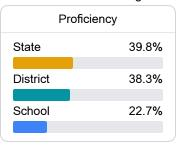


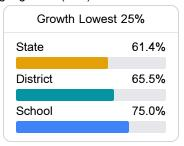


English

Measurements of student performance on the statewide English language arts (ELA) assessment.



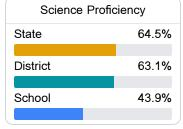


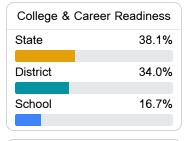


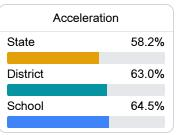
Other Measures

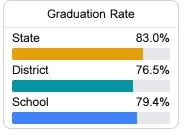
Other measurements of student performance that factor into the accountability grade.

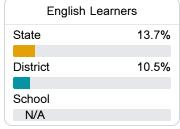
US History Proficiency	
State	53.9%
District	40.0%
School	26.3%





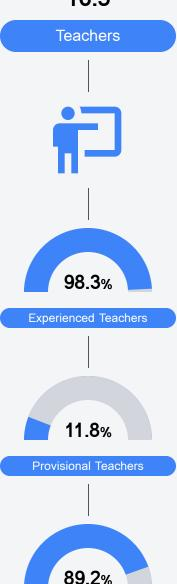






Teacher Data

16.5



In-Field Teachers

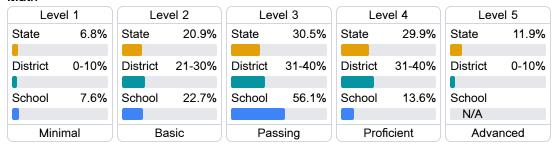


Detailed Assessment and Other Data

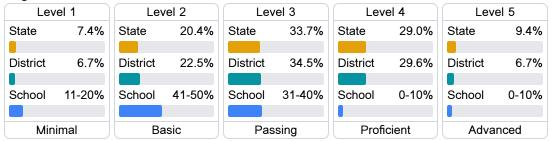
Student Performance

The following information shows each level of student performance on statewide assessments.

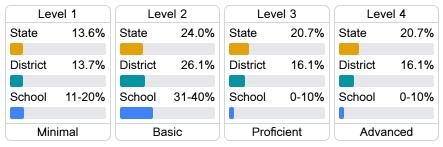
Math



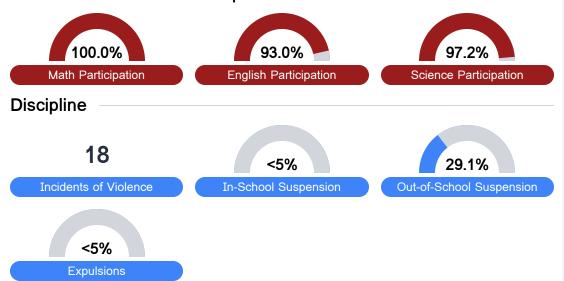
English



Science



Student Assessment Participation



^{*} Source: 2017-2018 Civil Rights Data Collection

Other Data

33.0_%

Chronic Absenteeism



\$11,902.72

Per-Pupil Expenditure



67.4%

Post-Secondary Enrollment



25.0%

Advanced Course Participation

