

# District Report Card 2023 - 2024

For more detailed information, please visit https://msrc.mdek12.org.



# Water Valley School District Water Valley, MS



544 Market Street Water Valley, MS 38965



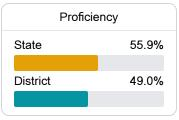
Drew Pitcock dpitcock@wvsdschools.com

# School Accountability Grade Components

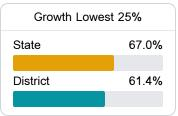
Mississippi's accountability system assigns "A" through "F" letter grades for schools and districts. Grades are based on student achievement, student growth, student participation in testing, and other academic measures.

#### Math

Measurements of student performance on the statewide math assessment.

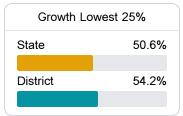






#### **English**

Measurements of student performance on the statewide English language arts (ELA) assessment.

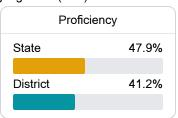




Science Proficiency

63.4%

56.6%

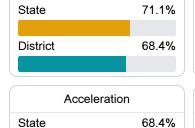


#### Other Measures

Other measurements of student performance that factor into the accountability grade.

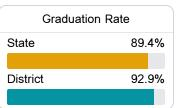
State

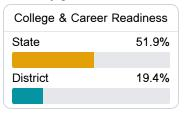
District

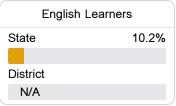


68.3%

**US History Proficiency** 




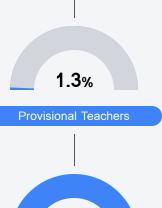






73.3









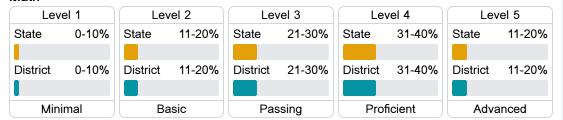
District

# **Detailed Assessment and Other Data**

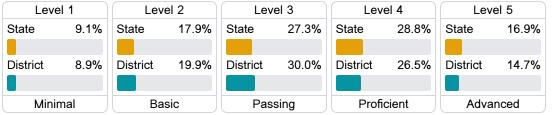
#### Student Performance

The following information shows each level of student performance on statewide assessments.

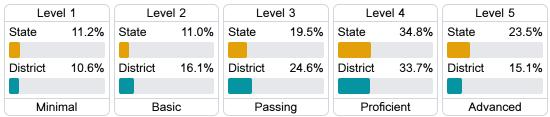
#### Math



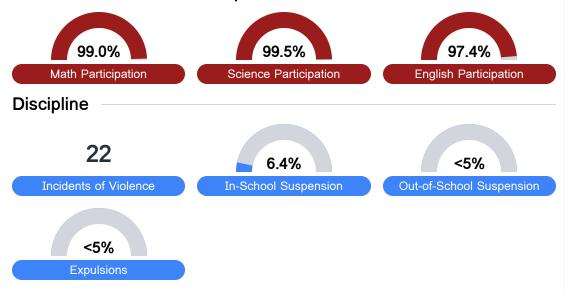
#### **English**



#### Science



## Student Assessment Participation



## Other Data



Chronic Absenteeism



\$10,367.47

Per-Pupil Expenditure



50.8%

Post-Secondary Enrollment



>95%

Advanced Course Participation

