

District Report Card 2022 - 2023

For more detailed information, please visit https://msrc.mdek12.org.



Water Valley School District Water Valley, MS



544 Market Street Water Valley, MS 38965



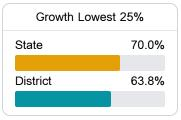
Drew Pitcock dpitcock@wvsdschools.com

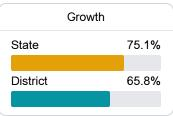
School Accountability Grade Components

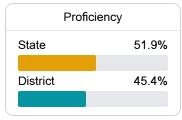
Mississippi's accountability system assigns "A" through "F" letter grades for schools and districts. Grades are based on student achievement, student growth, student participation in testing, and other academic measures.

Math

Measurements of student performance on the statewide math assessment.

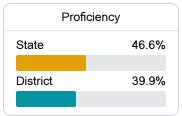




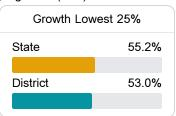


English

Measurements of student performance on the statewide English language arts (ELA) assessment.







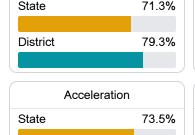
Other Measures

Other measurements of student performance that factor into the accountability grade.

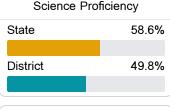
State

District

79.5%



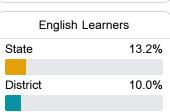
US History Proficiency

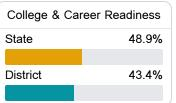


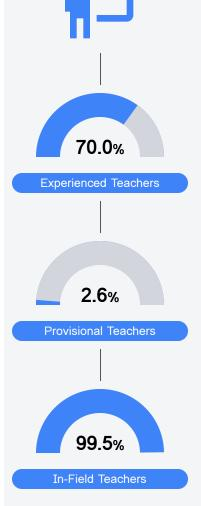
Graduation Rate

88.9%

88.7%



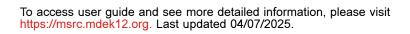




Teacher Data

75.3

Teachers



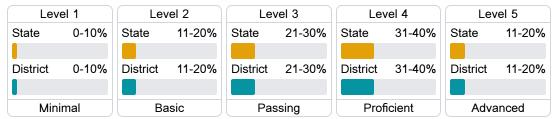
District

Detailed Assessment and Other Data

Student Performance

The following information shows each level of student performance on statewide assessments.

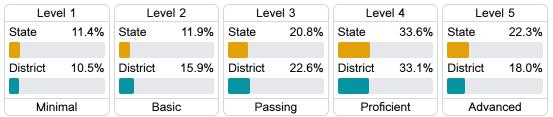
Math



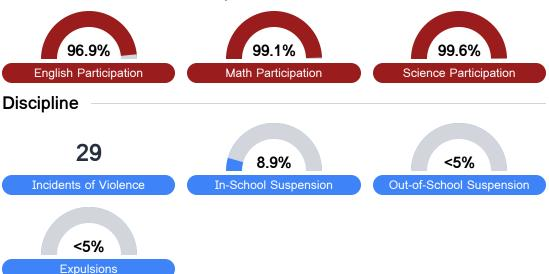
English

Level 1		Level 2		Level 3		Level 4		Level 5	
State	8.3%	State	17.0%	State	29.7%	State	29.3%	State	15.7%
District	8.7%	District	19.5%	District	31.5%	District	27.1%	District	13.1%
Minimal		Basic		Passing		Proficient		Advanced	

Science



Student Assessment Participation



Other Data



Chronic Absenteeism



\$10,450.79

Per-Pupil Expenditure



65.1%

Post-Secondary Enrollment



>95%

Advanced Course Participation