

District Report Card 2020 - 2021

For more detailed information, please visit https://msrc.mdek12.org.



Water Valley School District Water Valley, MS



544 Market Street Water Valley, MS 38965



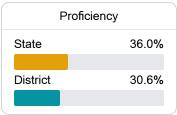
Drew Pitcock dpitcock@wvsdschools.com

School Accountability Grade Components

Mississippi's accountability system assigns "A" through "F" letter grades for schools and districts. Grades are based on student achievement, student growth, student participation in testing, and other academic measures. COVID - 19 pandemic disruptions continue to be reflected in 2021 - 2022 accountability data, particularly growth data.

Math

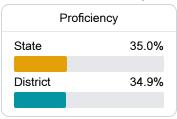
Measurements of student performance on the statewide math assessment.



English

State

Measurements of student performance on the statewide English language arts (ELA) assessment.



US History Proficiency

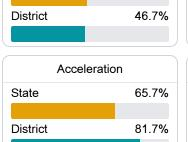
47.8%

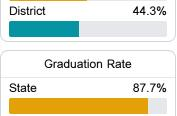
Other Measures

Other measurements of student performance that factor into the accountability grade.

State

District

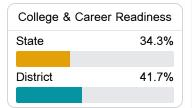




Science Proficiency

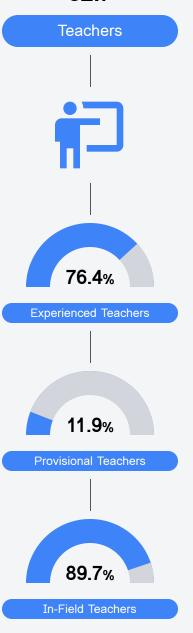
49.6%

81.3%





82.7



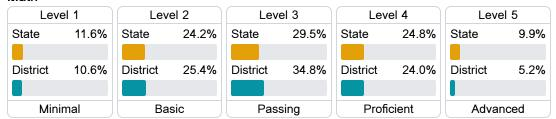


Detailed Assessment and Other Data

Student Performance

The following information shows each level of student performance on statewide assessments.

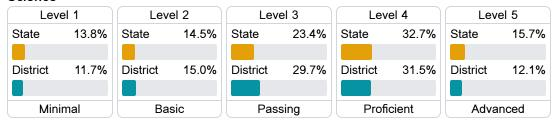
Math



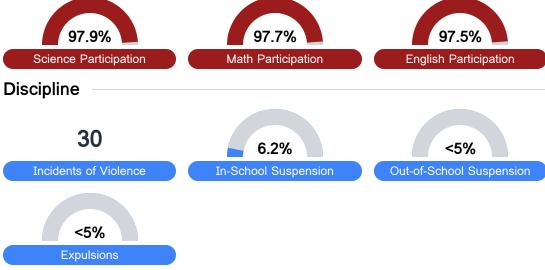
English

Level 1		Level 2		Level 3		Level 4		Level 5	
State	10.8%	State	23.1%	State	31.8%	State	24.6%	State	9.7%
District	7.9%	District	23.6%	District	33.0%	District	28.9%	District	6.6%
Minimal		Basic		Passing		Proficient		Advanced	

Science



Student Assessment Participation



^{*} Source: 2017-2018 Civil Rights Data Collection





Post-Secondary Enrollment



Advanced Course Participation

