

District Report Card 2022 - 2023

For more detailed information, please visit https://msrc.mdek12.org.



Coffeeville School District Coffeeville, MS



96 Mississippi Street Coffeeville, MS 38922



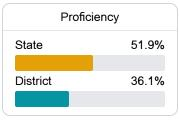
Dexter Green dgreen@coffeevilleschools.org

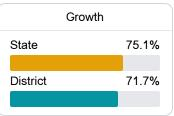
School Accountability Grade Components

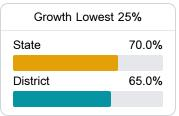
Mississippi's accountability system assigns "A" through "F" letter grades for schools and districts. Grades are based on student achievement, student growth, student participation in testing, and other academic measures.

Math

Measurements of student performance on the statewide math assessment.

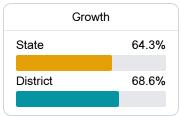


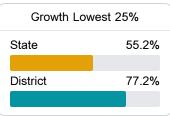




English

Measurements of student performance on the statewide English language arts (ELA) assessment.

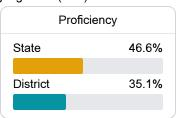




Science Proficiency

58.6%

44.4%

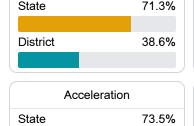


Other Measures

Other measurements of student performance that factor into the accountability grade.

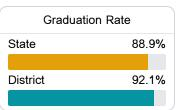
State

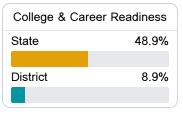
District

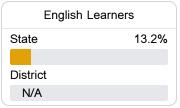


52.9%

US History Proficiency

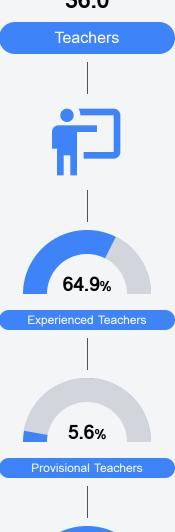


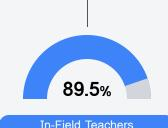






36.0





In-Field Teachers



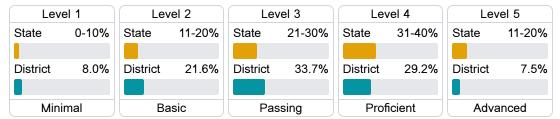
District

Detailed Assessment and Other Data

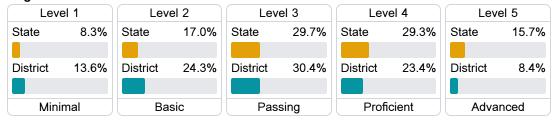
Student Performance

The following information shows each level of student performance on statewide assessments.

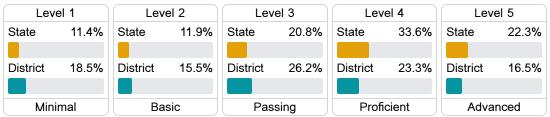
Math



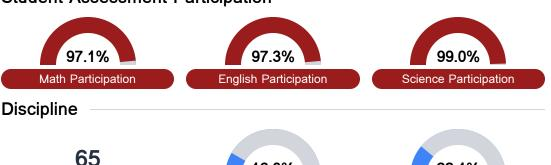
English



Science

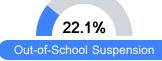


Student Assessment Participation



Incidents of Violence





Other Data



Chronic Absenteeism



\$15,030.42

Per-Pupil Expenditure



43.3 %

Post-Secondary Enrollment



23.5%

Advanced Course Participation