

## District Report Card 2023 - 2024

For more detailed information, please visit https://msrc.mdek12.org.



# Louisville Municipal School District Louisville, MS



891 South Columbus Ave P.O.Box 909 Louisville, MS 39339



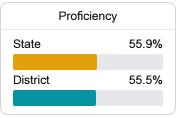
**David Luke** dluke@louisville.k12.ms.us

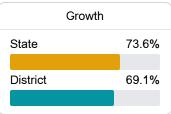
## School Accountability Grade Components

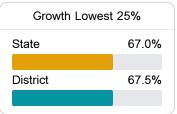
Mississippi's accountability system assigns "A" through "F" letter grades for schools and districts. Grades are based on student achievement, student growth, student participation in testing, and other academic measures.

#### Math

Measurements of student performance on the statewide math assessment.







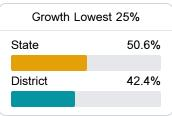
## **English**

State

District

Measurements of student performance on the statewide English language arts (ELA) assessment.



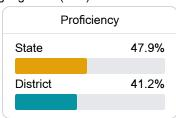


Science Proficiency

63.4%

State

District



#### Other Measures

Other measurements of student performance that factor into the accountability grade.

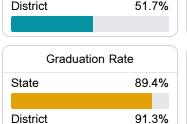
State


District		72.3%
	Acceleration	
State		68.4%

**US History Proficiency** 

71.1%

87.6%





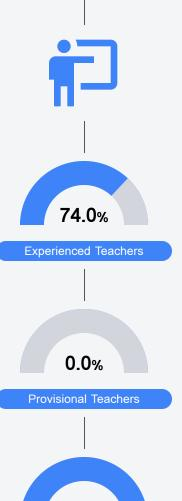
College & Career Readiness

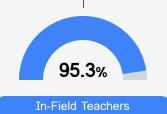
51.9%

7.7%



Teacher Data







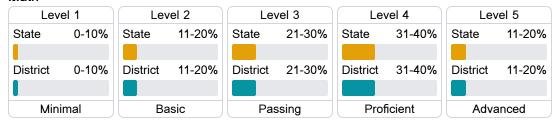
# Louisville Municipal School District

## **Detailed Assessment and Other Data**

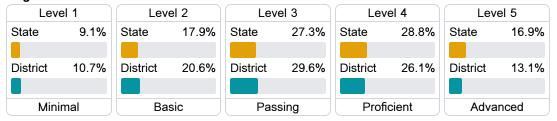
### Student Performance

The following information shows each level of student performance on statewide assessments.

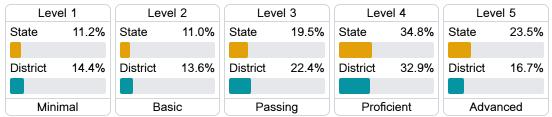
#### Math



#### **English**

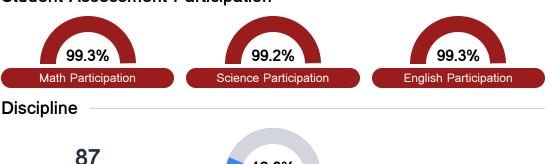


#### Science



## Student Assessment Participation

Incidents of Violence



12.9%

Out-of-School Suspension

Other Data



Chronic Absenteeism



\$11,825.92

Per-Pupil Expenditure



63.5%

Post-Secondary Enrollment



87.6%

Advanced Course Participation