

District Report Card 2021 - 2022

For more detailed information, please visit https://msrc.mdek12.org.



Greenville Public School District Greenville. MS



412 South Main Street Greenville, MS 38701



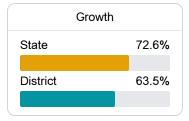
Dr. Janice Monroe jmonroe@gpsdk12.com

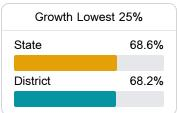
School Accountability Grade Components

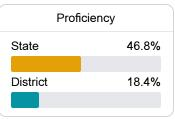
Mississippi's accountability system assigns "A" through "F" letter grades for schools and districts. Grades are based on student achievement, student growth, student participation in testing, and other academic measures. COVID - 19 pandemic disruptions continue to be reflected in 2021 - 2022 accountability data, particularly growth data.

Math

Measurements of student performance on the statewide math assessment.

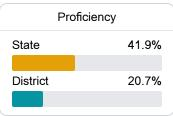


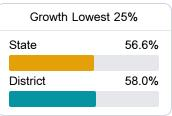




English

Measurements of student performance on the statewide English language arts (ELA) assessment.

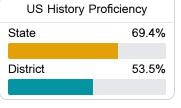


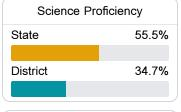




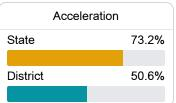
Other Measures

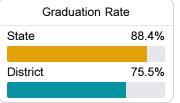
Other measurements of student performance that factor into the accountability grade.





| College & Career Readiness | |
|----------------------------|-------|
| State | 42.9% |
| | |
| District | 15.8% |
| | |
| | |
| English Learners | |

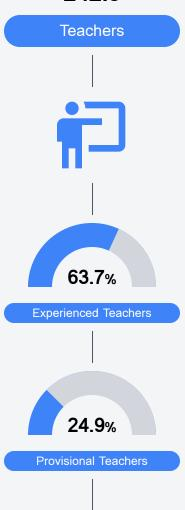






Teacher Data

242.8



93.8%

In-Field Teachers

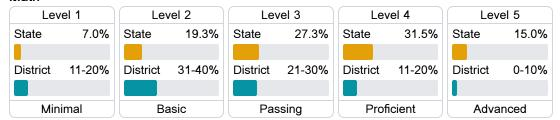


Detailed Assessment and Other Data

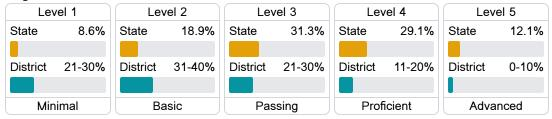
Student Performance

The following information shows each level of student performance on statewide assessments.

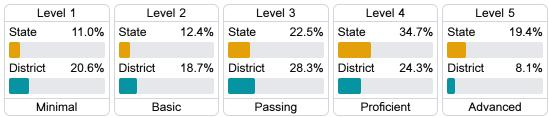
Math



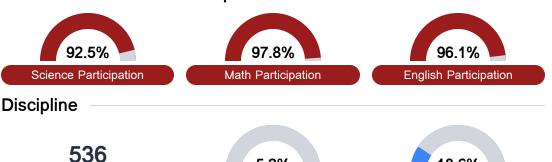
English



Science

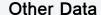


Student Assessment Participation



Incidents of Violence







30.9 % Chronic Absenteeism



\$10,911.52

Per-Pupil Expenditure



58.0 %

Post-Secondary Enrollment



49.4%

Advanced Course Participation