

District Report Card 2018 - 2019

For more detailed information, please visit https://msrc.mdek12.org.



Vicksburg Warren School District Vicksbura, MS



1500 MISSION 66 Vicksburg, MS 39180



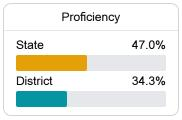
Dr. Toriano Holloway toriholloway@vwsd.org

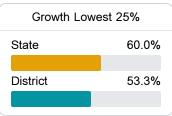
School Accountability Grade Components

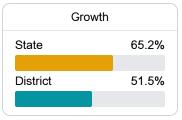
Mississippi's accountability system assigns "A" through "F" letter grades for schools and districts. Grades are based on student achievement, student growth, student participation in testing, and other academic measures.

Math

Measurements of student performance on the statewide math assessment.





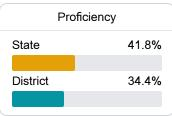


English

District

Measurements of student performance on the statewide English language arts (ELA) assessment.





Science Proficiency

56.2%

45.7%



Other Measures

Other measurements of student performance that factor into the accountability grade.

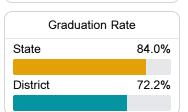
State

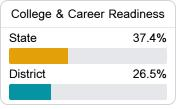
District

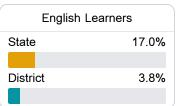
State	55.7%
District	31.8%
Acceleration	
State	65.9%

76.9%

US History Proficiency

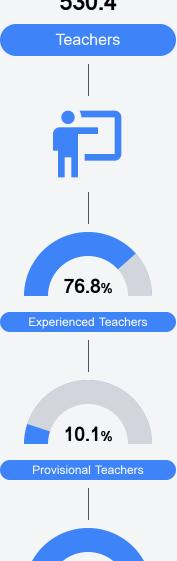








530.4



96.4%

In-Field Teachers

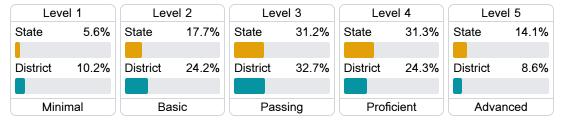


Detailed Assessment and Other Data

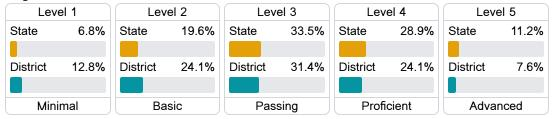
Student Performance

The following information shows each level of student performance on statewide assessments.

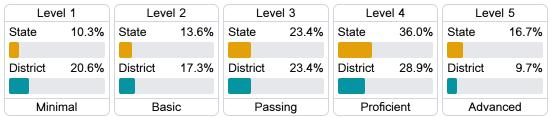
Math



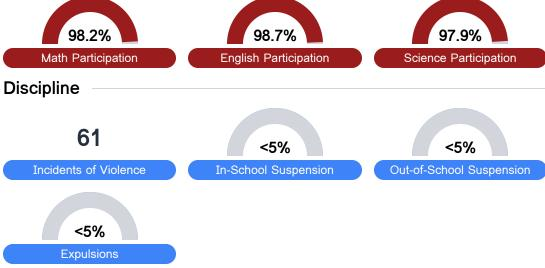
English



Science



Student Assessment Participation



^{*} Source: 2017-2018 Civil Rights Data Collection

Other Data Chronic Absenteeism \$9,312.04 Per-Pupil Expenditure



Post-Secondary Enrollment



Advanced Course Participation

