

District Report Card 2022 - 2023

For more detailed information, please visit https://msrc.mdek12.org.



Walthall County School District Tylertown, MS



814A Morse Avenue Tylertown, MS 39667



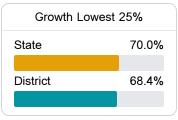
Dr. Bradley Brumfield jbbrumfield@wcsd.k12.ms.us

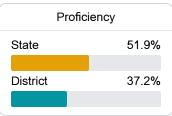
School Accountability Grade Components

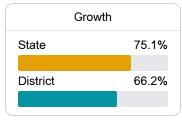
Mississippi's accountability system assigns "A" through "F" letter grades for schools and districts. Grades are based on student achievement, student growth, student participation in testing, and other academic measures.

Math

Measurements of student performance on the statewide math assessment.

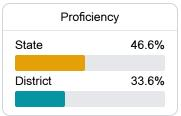


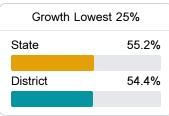


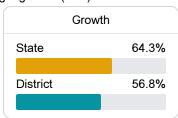


English

Measurements of student performance on the statewide English language arts (ELA) assessment.

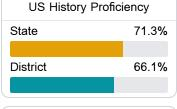


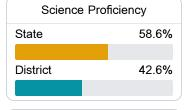


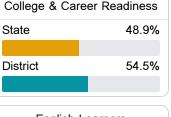


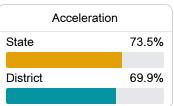
Other Measures

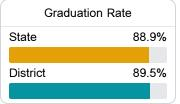
Other measurements of student performance that factor into the accountability grade.

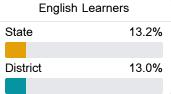






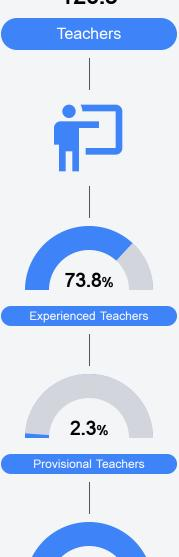








126.5



98.0%

In-Field Teachers



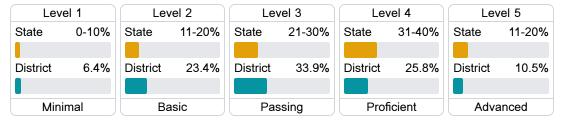
Walthall County School District

Detailed Assessment and Other Data

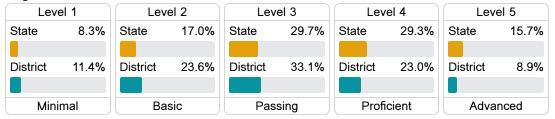
Student Performance

The following information shows each level of student performance on statewide assessments.

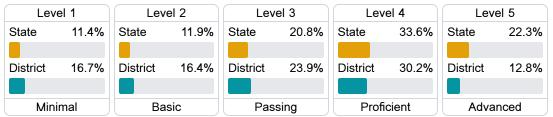
Math



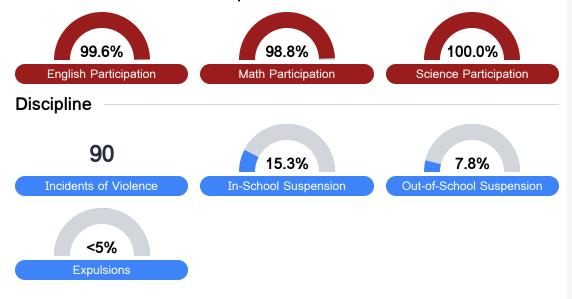
English



Science



Student Assessment Participation



Other Data



Chronic Absenteeism



\$12,500.59

Per-Pupil Expenditure



56.9%

Post-Secondary Enrollment



52.6%

Advanced Course Participation