

District Report Card 2022 - 2023

For more detailed information, please visit https://msrc.mdek12.org.



South Tippah School District Ripley, MS



402 Greenlee Street Ripley, MS 38663



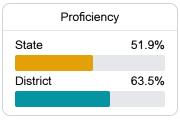
Mr. Tony Elliott telliott@stsd.ms

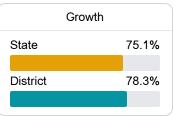
School Accountability Grade Components

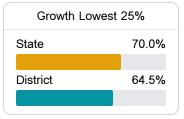
Mississippi's accountability system assigns "A" through "F" letter grades for schools and districts. Grades are based on student achievement, student growth, student participation in testing, and other academic measures.

Math

Measurements of student performance on the statewide math assessment.



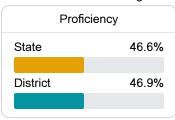




English

Measurements of student performance on the statewide English language arts (ELA) assessment.

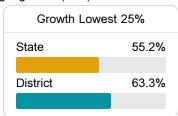




Science Proficiency

58.6%

62.7%

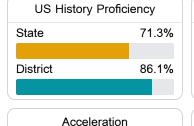


Other Measures

Other measurements of student performance that factor into the accountability grade.

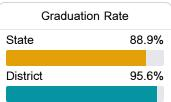
State

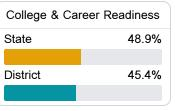
District

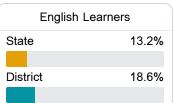


73.5%

84.4%

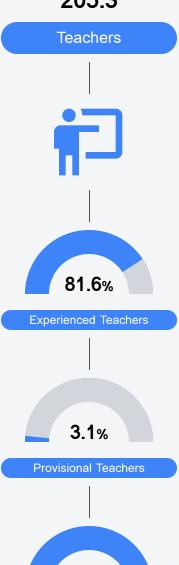








205.3



96.6%

In-Field Teachers



State

District

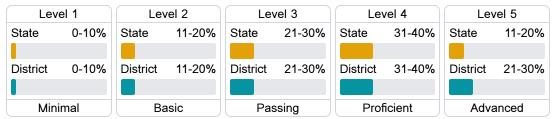
South Tippah School District

Detailed Assessment and Other Data

Student Performance

The following information shows each level of student performance on statewide assessments.

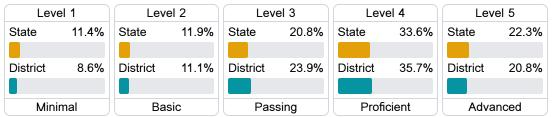
Math



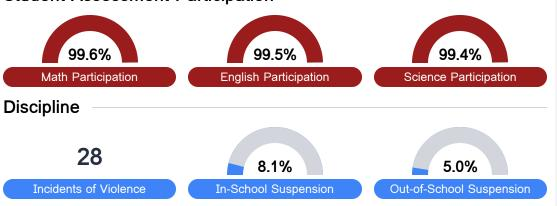
English

Level 1		Level 2		Level 3		Level 4		Level 5	
State	8.3%	State	17.0%	State	29.7%	State	29.3%	State	15.7%
District	6.7%	District	15.1%	District	34.0%	District	30.8%	District	13.4%
Minimal		Basic		Passing		Proficient		Advanced	

Science



Student Assessment Participation



Other Data



Chronic Absenteeism



\$11,202.62

Per-Pupil Expenditure



67.5%

Post-Secondary Enrollment



49.2%

Advanced Course Participation