

District Report Card 2021 - 2022

For more detailed information, please visit https://msrc.mdek12.org.



South Tippah School District Ripley, MS



402 Greenlee Street Ripley, MS 38663



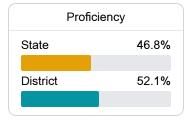
Mr. Tony Elliott telliott@stsd.ms

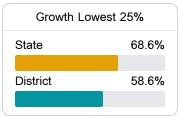
School Accountability Grade Components

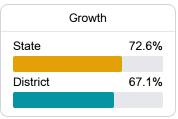
Mississippi's accountability system assigns "A" through "F" letter grades for schools and districts. Grades are based on student achievement, student growth, student participation in testing, and other academic measures. COVID - 19 pandemic disruptions continue to be reflected in 2021 - 2022 accountability data, particularly growth data.

Math

Measurements of student performance on the statewide math assessment.

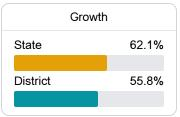


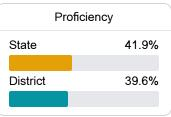


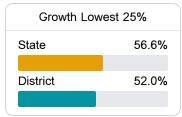


English

Measurements of student performance on the statewide English language arts (ELA) assessment.

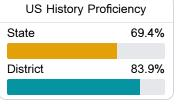


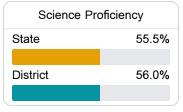




Other Measures

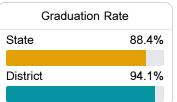
Other measurements of student performance that factor into the accountability grade.

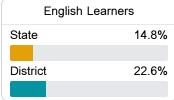




College & Career Readiness	
State	42.9%
District	40.6%
Facilial	
English	n Learners

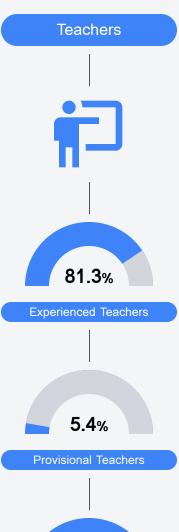
Acceleration		
State	73.2%	
District	82.2%	

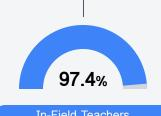




Teacher Data

206.9





In-Field Teachers



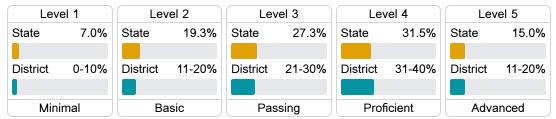
South Tippah School District

Detailed Assessment and Other Data

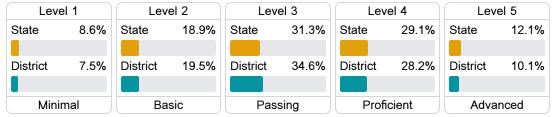
Student Performance

The following information shows each level of student performance on statewide assessments.

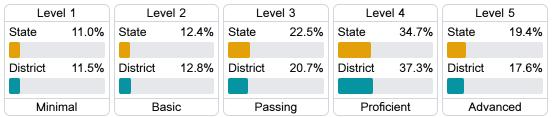
Math



English

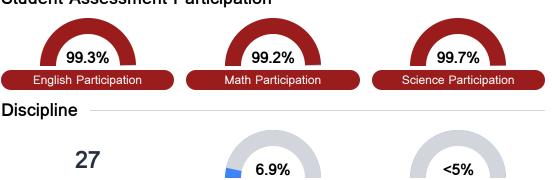


Science



Student Assessment Participation

Incidents of Violence



In-School Suspension

Other Data



Chronic Absenteeism



\$10,372.27

Per-Pupil Expenditure



70.9%

Post-Secondary Enrollment



56.4%

Advanced Course Participation

Out-of-School Suspension