

## District Report Card 2022 - 2023

For more detailed information, please visit https://msrc.mdek12.org.



# Senatobia Municipal School District Senatobia, MS



104 McKie Street Senatobia, MS 38668



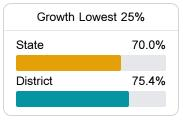
Chris Fleming cfleming@senatobia.k12.ms.us

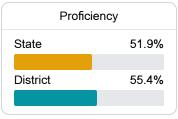
## School Accountability Grade Components

Mississippi's accountability system assigns "A" through "F" letter grades for schools and districts. Grades are based on student achievement, student growth, student participation in testing, and other academic measures.

#### Math

Measurements of student performance on the statewide math assessment.

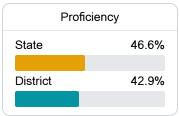






### **English**

Measurements of student performance on the statewide English language arts (ELA) assessment.

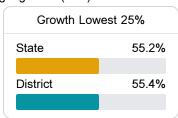




Science Proficiency

58.6%

49.6%

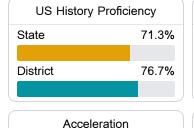


#### Other Measures

Other measurements of student performance that factor into the accountability grade.

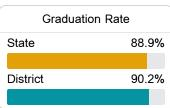
State

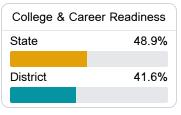
District



73.5%

74.1%

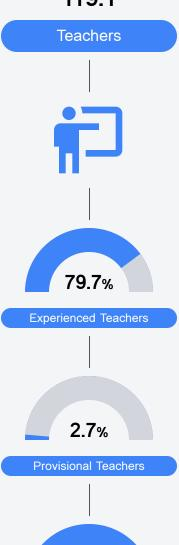


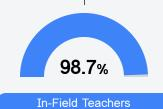






119.1







State

District

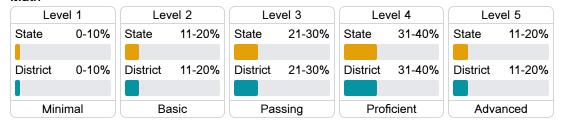
# Senatobia Municipal School District

## **Detailed Assessment and Other Data**

#### Student Performance

The following information shows each level of student performance on statewide assessments.

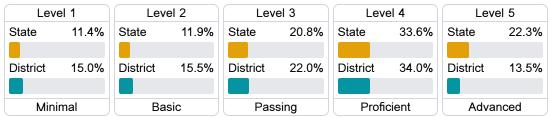
#### Math



## **English**

Level 1		Level 2		Level 3		Level 4		Level 5	
State	8.3%	State	17.0%	State	29.7%	State	29.3%	State	15.7%
District	8.5%	District	18.1%	District	31.8%	District	28.2%	District	13.5%
Minimal		Basic		Passing		Proficient		Advanced	

#### Science



## Student Assessment Participation

Incidents of Violence



**In-School Suspension** 

Other Data



Chronic Absenteeism



\$11,549.61

Per-Pupil Expenditure



Post-Secondary Enrollment



**Advanced Course** Participation

Out-of-School Suspension